

Health Science (5-Digit SOC) in Labor Shed



200 Washington St Ste 120 Wausau, Wisconsin 54403-5530



Contents

What is Lightcast Data?	1
Report Parameters	
Workforce Map	
Executive Summary	
Supply (Jobs)	
Demographic Details	
Compensation	
Demand	12
What skills are they posting for?	20
Occupation Gain and Drain	21
Graduate Pipeline	26
Appendix A (Occupations)	27



What is Lightcast Data?

Lightcast data is a hybrid dataset derived from official government sources such as the US Census Bureau, Bureau of Economic Analysis, and Bureau of Labor Statistics. Leveraging the unique strengths of each source, our data modeling team creates an authoritative dataset that captures more than 99% of all workers in the United States. This core offering is then enriched with data from online social profiles, resumés, and job postings to give you a complete view of the workforce.

Lightcast data is frequently cited in major publications such as *The Atlantic*, *Forbes*, *Harvard Business Review*, *The New York Times*, *The Wall Street Journal*, and *USA Today*.



Forbes

Harvard Business Review Ehe New Hork Eimes WSJ





Report Parameters

159 Occupations

11-3013	Facilities Managers
11-3031	Financial Managers
11-3111	Compensation and Benefits Managers
11-3131	Training and Development Managers
11-9111	Medical and Health Services Managers

11-9151	Social and Community Service Managers	
11-9171	Funeral Home Managers	
11-9199	Managers, All Other	
13-1041	Compliance Officers	
See Appendix A for all 159 Occupations		

8 Counties

55019	Clark County, WI
55067	Langlade County, WI
55069	Lincoln County, WI
55073	Marathon County, WI

55097	Portage County, WI
55115	Shawano County, WI
55119	Taylor County, WI
55141	Wood County, WI

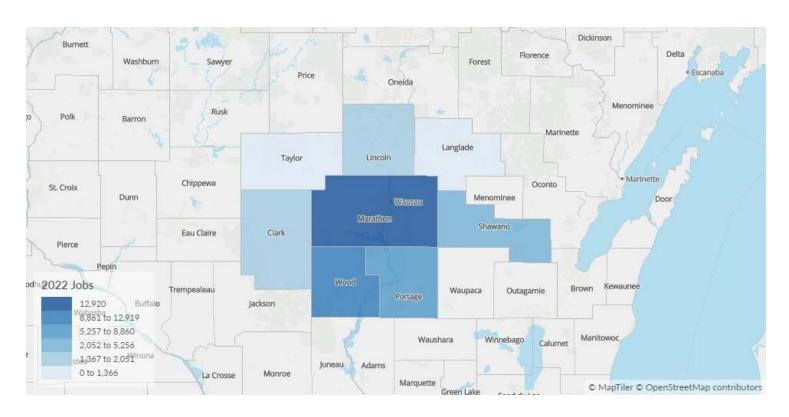
Class of Worker

QCEW Employees, Non-QCEW Employees, and Self-Employed

The information in this report pertains to the chosen occupations and geographical areas.



Workforce Map





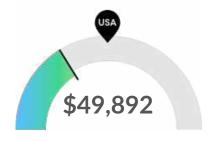
Executive Summary

Light Hiring Competition Over a Thin Supply of Regional Talent



Supply (Jobs)

Your area is not a hotspot for this kind of talent. The national average for an area this size is 39,111* employees, while there are 33,990 here.



Compensation

The cost for talent is low in your area. The national median salary for your occupations is \$55,318, while you'll pay \$49,892 here.



Demand (Job Postings)

Competition from online job postings is low in your area. The national average for an area this size is 1,498* job posting/mo, while there are 924 here.

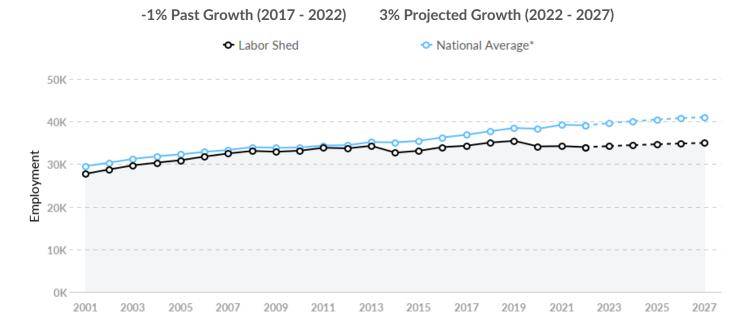
^{*}National average values are derived by taking the national value for your occupations and scaling it down to account for the difference in overall workforce size between the nation and your area. In other words, the values represent the national average adjusted for region size.



Supply (Jobs)

Supply Is Lower Than the National Average

The regional vs. national average employment helps you understand if the supply of your occupations is a strength or weakness for your area, and how it is changing relative to the nation. An average area of this size would have 39,111* employees, while there are 33,990 here. This lower than expected supply may make it more difficult to find candidates. The gap between expected and actual employment is expected to increase over the next 5 years.



^{*}National average values are derived by taking the national value for your occupations and scaling it down to account for the difference in overall workforce size between the nation and your area. In other words, the values represent the national average adjusted for region size.



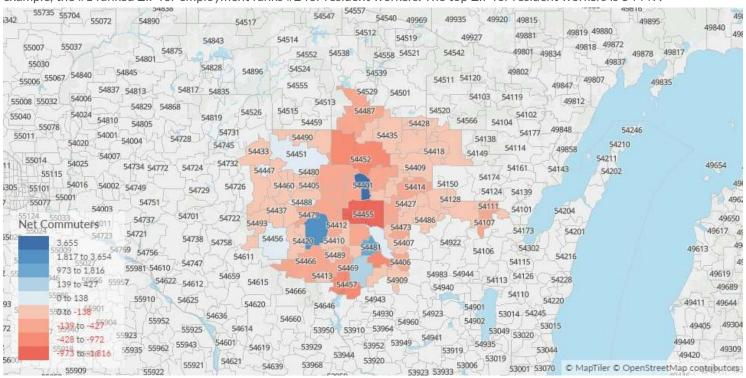
Most Jobs are Found in the General Medical and Surgical Hospitals Industry Sector





Place of Work vs Place of Residence

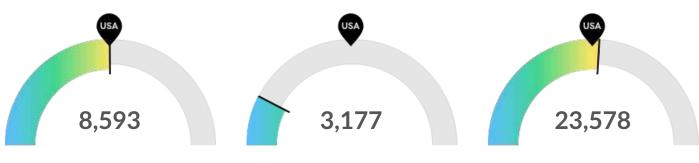
Understanding where talent in the region currently works compared to where talent lives can help you optimize site decisions. For example, the #1 ranked ZIP for employment ranks #2 for resident workers. The top ZIP for resident workers is 54449.



	Where Talent Works	Where Talent Lives			
ZIP	Name	2022 Employment	ZIP	Name	2022 Workers
54401	Wausau, WI (in Maratho	6,861	54449	Marshfield, WI (in Woo	3,371
54449	Marshfield, WI (in Woo	5,188	54401	Wausau, WI (in Maratho	3,207
54481	Stevens Point, WI (in Po	3,110	54494	Wisconsin Rapids, WI (i	2,382
54494	Wisconsin Rapids, WI (i	2,594	54403	Wausau, WI (in Maratho	2,331
54403	Wausau, WI (in Maratho	2,074	54481	Stevens Point, WI (in Po	2,137



Retirement Risk Is About Average, While Overall Diversity Is Low



Retiring Soon

Retirement risk is about average in your area. The national average for an area this size is 8,637* employees 55 or older, while there are 8,593 here.

Racial Diversity

Racial diversity is low in your area. The national average for an area this size is 13,342* racially diverse employees, while there are 3,177 here.

Gender Diversity

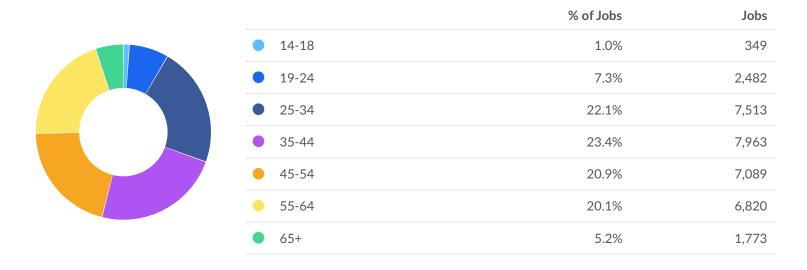
Gender diversity is about average in your area. The national average for an area this size is 22,369* female employees, while there are 23,578 here.

^{*}National average values are derived by taking the national value for your occupations and scaling it down to account for the difference in overall workforce size between the nation and your area. In other words, the values represent the national average adjusted for region size.



Demographic Details

Occupation Age Breakdown

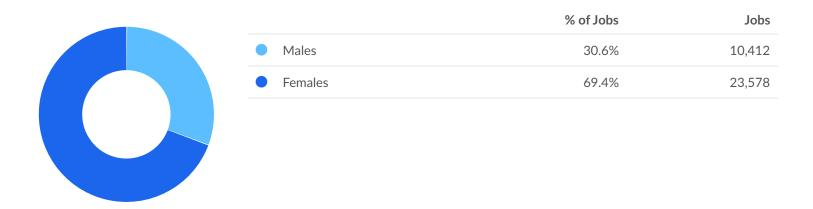



Occupation Race/Ethnicity Breakdown





Occupation Gender Breakdown

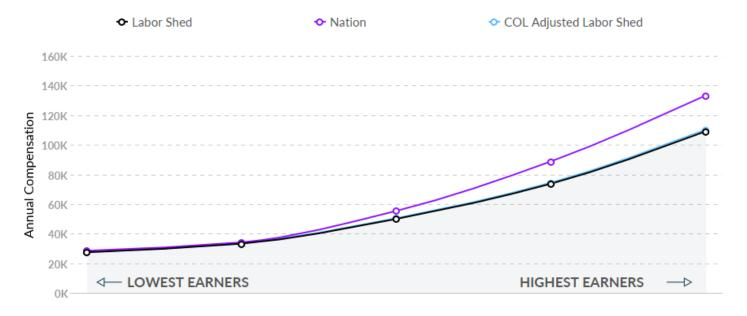




Compensation

Talent Is 10% Cheaper, While the Cost of Living May Make Attraction Difficult

In 2021, the median compensation for your occupations in your area is \$49,892. Based on the national median wage of \$55,318 for this position, this means you will spend about 10% less to employ your occupations here. However, their actual purchasing power will be 9% less than the national median when we adjust for regional cost of living (which is 1% lower than average). This may make it harder to attract talent to the region at this price.





Demand



722 Employers Competing

All employers in the region who posted for this job over the last 12 months.



11,086 Unique Job Postings

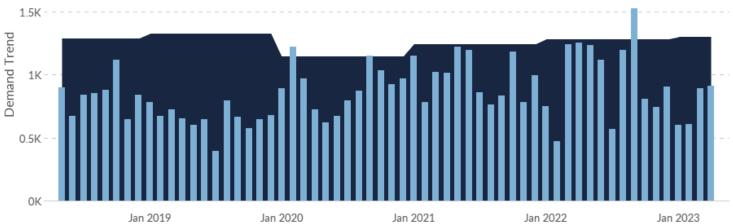
The number of unique postings for this job over the last 12 months.



22 Day Median Duration

Posting duration is 4 days shorter than what's typical in the region.





Occupation	Avg Monthly Postings (May 2022 - Apr 2023)	Avg Monthly Hires (May 2022 - Apr 2023)
Registered Nurses	241	66
Home Health and Personal Care Aides	45	301
Nursing Assistants	32	97
Maintenance and Repair Workers, General	35	109

^{*}A hire is reported by the Quarterly Workforce Indicators when an individual's Social Security Number appears on a company's payroll and was not there the quarter before. Lightcast hires are calculated using a combination of Lightcast jobs data, information on separation rates from the Bureau of Labor Statistics (BLS), and industry-based hires data from the Census Bureau.



Occupation	Avg Monthly Postings (May 2022 - Apr 2023)	Avg Monthly Hires (May 2022 - Apr 2023)
Medical and Health Services Managers	23	13
Health Technologists and Technicians, All Other	29	4
Physicians, All Other	27	3
Licensed Practical and Licensed Vocational Nurses	22	19
Physical Therapists	29	4
Managers, All Other	17	17
Clinical Laboratory Technologists and Technicians	23	10
General Internal Medicine Physicians	20	0
Medical Assistants	12	52
Nurse Practitioners	24	10
Pharmacy Technicians	11	21
Human Resources Specialists	12	39
Surgical Technologists	16	3
Occupational Therapists	11	4
Speech-Language Pathologists	11	4
Medical Secretaries and Administrative Assistants	9	15
Financial Managers	12	14
Radiologic Technologists and Technicians	14	6
Family Medicine Physicians	8	0
Medical Records Specialists	8	5
Pharmacists	15	6
Industrial Engineers	10	14
Phlebotomists	8	11
Physician Assistants	9	4
ightcast Q2 2023 Data Set lightcast.io		13



Occupation	Avg Monthly Postings (May 2022 - Apr 2023)	Avg Monthly Hires (May 2022 - Apr 2023)
Respiratory Therapists	6	1
Cardiovascular Technologists and Technicians	6	1
Dentists, General	8	2
Project Management Specialists	7	19
Magnetic Resonance Imaging Technologists	15	0
Dietitians and Nutritionists	6	2
Life, Physical, and Social Science Technicians, All Other	4	4
Nurse Anesthetists	6	1
Dental Assistants	5	24
Anesthesiologists	6	0
Psychiatrists	5	0
Surgeons, All Other	6	0
Data Scientists	5	2
Dermatologists	4	0
Social Workers, All Other	3	2
Diagnostic Medical Sonographers	4	2
Social and Human Service Assistants	2	28
Substance Abuse, Behavioral Disorder, and Mental Health Counselors	3	12
Physical Therapist Assistants	6	8
Pediatricians, General	3	0
Neurologists	3	0
Information Security Analysts	3	4
Optometrists	2	2
Medical Scientists, Except Epidemiologists	4	0
Cardiologists	3	0
ightcast Q2 2023 Data Set lightcast.io		14



Occupation	Avg Monthly Postings (May 2022 - Apr 2023)	Avg Monthly Hires (May 2022 - Apr 2023)
Operations Research Analysts	2	2
Facilities Managers	4	3
Paramedics	3	3
Occupational Health and Safety Specialists	3	3
Medical Equipment Preparers	5	3
Occupational Therapy Assistants	4	3
Veterinarians	2	2
Emergency Medical Technicians	2	8
Lawyers	2	7
Dental Hygienists	3	9
Sales Representatives, Wholesale and Manufacturing, Technical and Scientific Products	2	4
Software Quality Assurance Analysts and Testers	1	4
Business Operations Specialists, All Other	1	24
Social and Community Service Managers	1	7
Medical Equipment Repairers	3	2
Health Education Specialists	1	2
Billing and Posting Clerks	1	19
Compliance Officers	2	6
Psychiatric Technicians	1	6
Healthcare Social Workers	1	7
Orderlies	2	0
Surgical Assistants	0	0
Exercise Trainers and Group Fitness Instructors	0	36
Orthopedic Surgeons, Except Pediatric	2	0
Radiologists	2	0



Occupation	Avg Monthly Postings (May 2022 - Apr 2023)	Avg Monthly Hires (May 2022 - Apr 2023)
Health and Safety Engineers, Except Mining Safety Engineers and Inspectors	1	0
Marriage and Family Therapists	1	3
Opticians, Dispensing	0	6
Interpreters and Translators	1	1
Massage Therapists	0	5
Animal Caretakers	1	24
Occupational Health and Safety Technicians	1	0
Ophthalmologists, Except Pediatric	1	0
Athletic Trainers	1	2
Ophthalmic Medical Technicians	1	3
Financial Risk Specialists	1	0
Veterinary Technologists and Technicians	0	7
Healthcare Support Workers, All Other	0	8
Pharmacy Aides	1	3
Child, Family, and School Social Workers	0	13
Radiation Therapists	1	0
Recreational Therapists	0	0
Clinical and Counseling Psychologists	2	3
Forensic Science Technicians	1	1
Mental Health and Substance Abuse Social Workers	0	4
Librarians and Media Collections Specialists	0	5
Oral and Maxillofacial Surgeons	0	0
Podiatrists	0	0
Compensation and Benefits Managers	0	0
Exercise Physiologists	0	0



Occupation	Avg Monthly Postings (May 2022 - Apr 2023)	Avg Monthly Hires (May 2022 - Apr 2023)
Occupational Therapy Aides	0	0
Healthcare Diagnosing or Treating Practitioners, All Other	0	0
Nuclear Medicine Technologists	0	0
Food Scientists and Technologists	0	2
School Psychologists	0	3
Physicians, Pathologists	1	0
Training and Development Managers	0	0
Dental Laboratory Technicians	1	3
Chemists	1	2
Biological Scientists, All Other	0	0
Technical Writers	1	0
Genetic Counselors	1	0
Environmental Science and Protection Technicians, Including Health	0	0
Fine Artists, Including Painters, Sculptors, and Illustrators	0	0
Computer and Information Research Scientists	0	0
Community Health Workers	0	4
Social Science Research Assistants	0	0
Nurse Midwives	0	0
Pediatric Surgeons	0	0
Veterinary Assistants and Laboratory Animal Caretakers	0	12
Environmental Scientists and Specialists, Including Health	0	2
Audiologists	0	0
Materials Engineers	0	0



Occupation	Avg Monthly Postings (May 2022 - Apr 2023)	Avg Monthly Hires (May 2022 - Apr 2023)
Industrial-Organizational Psychologists	0	0
Chiropractors	0	3
Orthodontists	0	0
Therapists, All Other	0	0
Physical Therapist Aides	0	2
Detectives and Criminal Investigators	0	3
Animal Trainers	0	2
Medical Transcriptionists	0	4
Psychologists, All Other	0	3
Medical Appliance Technicians	0	0
Funeral Home Managers	0	0
Microbiologists	0	0
Rehabilitation Counselors	0	6
Acupuncturists	0	0
Dietetic Technicians	0	0
Health Information Technologists and Medical Registrars	0	1
Ophthalmic Laboratory Technicians	0	2
Animal Scientists	0	0
Biochemists and Biophysicists	0	0
Dentists, All Other Specialists	0	0
Orthotists and Prosthetists	0	0
Environmental Engineering Technologists and Technicians	0	0
Epidemiologists	0	0
Political Scientists	0	0
Psychiatric Aides	0	0
ightcast Q2 2023 Data Set lightcast.io		18



Occupation	Avg Monthly Postings (May 2022 - Apr 2023)	Avg Monthly Hires (May 2022 - Apr 2023)
Funeral Attendants	0	3

Top Companies	Unique Postings	Top Job Titles	Unique Postings
Aspirus	1,328	Registered Nurses	265
Marshfield Clinic	1,269	Medical Surgical Registered Nur	231
Beaver Dam Community Hospit	659	Physical Therapists	169
CareInHomes	205	Medical Surgical Travel Registere	165
CompHealth	194	Caregivers	163

Top Distinguishing Skills by Demand

Not enough data to display Distinguishing Skills for this occupation.

Top Defining Skills by Demand

Not enough data to display Defining Skills for this occupation.

Top Necessary Skills by Demand

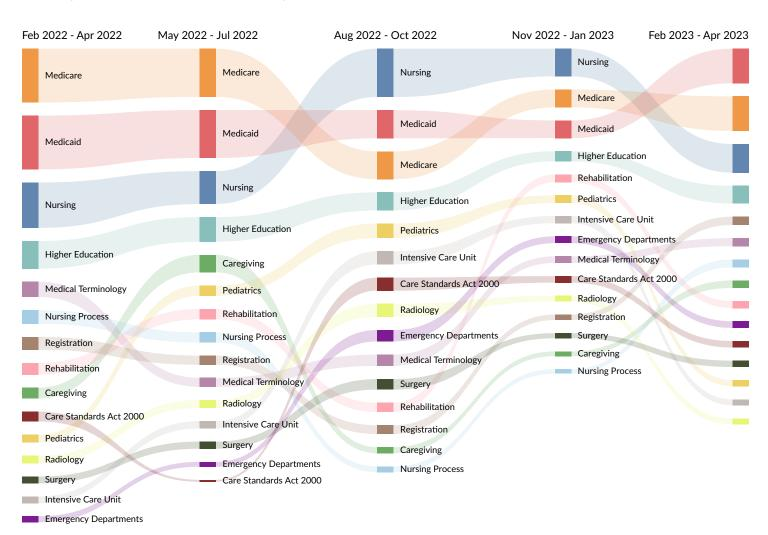
Not enough data to display Necessary Skills for this occupation.



What skills are they posting for?

Top 15 Skills for Your Selected Job Types by Quarter

Skills help us understand the direction an occupation is headed.





Occupation Gain and Drain

Occupation Gain and Drain

The table below analyzes the profiles of current and past people in your selected occupations. The left column shows job transitions from other occupations to your selected occupations. The right column shows job transitions from your selected occupations to other occupations.

Please note, results are only available at the national level and the 2 and 5 digit SOC level. Other SOC levels will be converted to 5-digit SOC. Also your selection has been limited to 100 occupations.

The following represents the job transitions of employees in your selected occupations in the United States:

Previous Occupations	Transitions
General and Operations Managers	87,069
First-Line Supervisors of Office and Administrative Support Workers	55,112
Chief Executives	47,022
Marketing Managers	46,692
Sales Managers	43,988
Management Analysts	32,060
Customer Service Representatives	27,110
Secretaries and Administrative Assistants, Except Legal, Medical, and Executive	23,631
Retail Salespersons	23,420
Computer and Information Systems Managers	22,189
Computer Occupations, All Other	20,880
First-Line Supervisors of Production and Operating Workers	19,361
Postsecondary Teachers	18,473
Public Relations Specialists	18,369
First-Line Supervisors of Retail Sales Workers	16,976
Computer User Support Specialists	16,763
Public Relations Managers	16,118



Previous Occupations	Transitions
Market Research Analysts and Marketing Specialists	15,701
Accountants and Auditors	15,003
Executive Secretaries and Executive Administrative Assistants	14,528
Sales Representatives, Wholesale and Manufacturing, Except Technical and Scientific Products	14,286
Architectural and Engineering Managers	13,176
Training and Development Specialists	12,466
Sales Representatives of Services, Except Advertising, Insurance, Financial Services, and Travel	11,390
Human Resources Managers	10,540
Producers and Directors	10,178
Computer Systems Analysts	9,806
Industrial Production Managers	9,456
Waiters and Waitresses	8,450
Property, Real Estate, and Community Association Managers	8,367
Software Developers	8,159
Coaches and Scouts	8,003
First-Line Supervisors of Mechanics, Installers, and Repairers	7,577
Educational, Guidance, and Career Counselors and Advisors	7,503
Natural Sciences Managers	7,445
Construction Managers	6,204
Real Estate Sales Agents	5,874
Securities, Commodities, and Financial Services Sales Agents	5,711
Cashiers	5,666
Teaching Assistants, Postsecondary	5,577
Education Administrators, Postsecondary	5,563
Fast Food and Counter Workers	5,549
Lightcast Q2 2023 Data Set lightcast.io	22

Previous Occupations	Transitions
Network and Computer Systems Administrators	5,315
Teachers and Instructors, All Other	5,214
Financial and Investment Analysts	5,037
Teaching Assistants, Except Postsecondary	4,793
Recreation Workers	4,325
Bookkeeping, Accounting, and Auditing Clerks	3,893
Mechanical Engineers	3,485
Web Developers	3,252
Loan Officers	3,156
Engineers, All Other	2,978
Paralegals and Legal Assistants	2,661
Human Resources Assistants, Except Payroll and Timekeeping	1,840
Biological Technicians	987
Following Occupations	Transitions
Following Occupations General and Operations Managers	Transitions 128,265
General and Operations Managers	128,265
General and Operations Managers Chief Executives	128,265 64,092
General and Operations Managers Chief Executives Marketing Managers	128,265 64,092 60,107
General and Operations Managers Chief Executives Marketing Managers Sales Managers First-Line Supervisors of Office and Administrative Support	128,265 64,092 60,107 52,803
General and Operations Managers Chief Executives Marketing Managers Sales Managers First-Line Supervisors of Office and Administrative Support Workers	128,265 64,092 60,107 52,803 47,241
General and Operations Managers Chief Executives Marketing Managers Sales Managers First-Line Supervisors of Office and Administrative Support Workers Customer Service Representatives	128,265 64,092 60,107 52,803 47,241 29,519
General and Operations Managers Chief Executives Marketing Managers Sales Managers First-Line Supervisors of Office and Administrative Support Workers Customer Service Representatives Computer and Information Systems Managers	128,265 64,092 60,107 52,803 47,241 29,519 28,939
General and Operations Managers Chief Executives Marketing Managers Sales Managers First-Line Supervisors of Office and Administrative Support Workers Customer Service Representatives Computer and Information Systems Managers Management Analysts Secretaries and Administrative Assistants, Except Legal,	128,265 64,092 60,107 52,803 47,241 29,519 28,939 22,371

Following Occupations	Transitions
Public Relations Managers	18,936
Retail Salespersons	18,829
Computer User Support Specialists	18,453
Postsecondary Teachers	17,081
First-Line Supervisors of Retail Sales Workers	17,036
First-Line Supervisors of Production and Operating Workers	16,473
Public Relations Specialists	16,319
Sales Representatives, Wholesale and Manufacturing, Except Technical and Scientific Products	15,676
Market Research Analysts and Marketing Specialists	14,072
Architectural and Engineering Managers	13,878
Human Resources Managers	13,821
Sales Representatives of Services, Except Advertising, Insurance, Financial Services, and Travel	13,770
Executive Secretaries and Executive Administrative Assistants	13,271
Training and Development Specialists	10,595
Producers and Directors	10,594
Accountants and Auditors	9,921
Industrial Production Managers	9,616
Real Estate Sales Agents	9,592
Property, Real Estate, and Community Association Managers	8,595
Software Developers	8,341
Transportation, Storage, and Distribution Managers	8,115
Computer Systems Analysts	7,472
Coaches and Scouts	7,172
Education Administrators, Kindergarten through Secondary	6,813
Education Administrators, Postsecondary	6,560
Lightcast Q2 2023 Data Set lightcast.io	24



Following Occupations	Transitions
Educational, Guidance, and Career Counselors and Advisors	6,440
Natural Sciences Managers	6,142
Teaching Assistants, Postsecondary	6,008
Construction Managers	5,884
Securities, Commodities, and Financial Services Sales Agents	5,757
First-Line Supervisors of Mechanics, Installers, and Repairers	5,710
Teaching Assistants, Except Postsecondary	5,453
Network and Computer Systems Administrators	5,373
Bookkeeping, Accounting, and Auditing Clerks	5,189
Teachers and Instructors, All Other	4,611
Loan Officers	4,298
Financial and Investment Analysts	3,799
Web Developers	3,561
Engineers, All Other	3,048
Human Resources Assistants, Except Payroll and Timekeeping	2,888
Mechanical Engineers	2,798
Biological Technicians	1,035



Graduate Pipeline



175 Programs

1,315 programs can train for this job, while only 175 programs have produced completers in this region.



4,180 Completions (2021)

The completions from all regional institutions for all degree types.



4,284 Openings (2021)

The average number of openings for an occupation in the region is 37.

Top Programs	Completions (2021)
Nursing Assistant/Aide and Pati	568
Business Administration and Ma	248
Welding Technology/Welder	206
Emergency Medical Technology/	185
Registered Nursing/Registered N	165

Top Schools	Completions (2021)
Northcentral Technical College	1,781
University of Wisconsin-Steven	1,615
Mid-State Technical College	784



Appendix A (Occupations)

Code	Description
11-3013	Facilities Managers
11-3031	Financial Managers
11-3111	Compensation and Benefits Managers
11-3131	Training and Development Managers
11-9111	Medical and Health Services Managers
11-9151	Social and Community Service Managers
11-9171	Funeral Home Managers
11-9199	Managers, All Other
13-1041	Compliance Officers
13-1071	Human Resources Specialists
13-1082	Project Management Specialists
13-1199	Business Operations Specialists, All Other

Code	Description
13-2054	Financial Risk Specialists
15-1212	Information Security Analysts
15-1221	Computer and Information Research Scientists
15-1253	Software Quality Assurance Analysts and Testers
15-2031	Operations Research Analysts
15-2051	Data Scientists
17-2031	Bioengineers and Biomedical Engineers
17-2111	Health and Safety Engineers, Except Mining Safety Engineers and Inspectors
17-2112	Industrial Engineers
17-2131	Materials Engineers
17-3025	Environmental Engineering Technologists and Technicians
19-1011	Animal Scientists



Code	Description
19-1012	Food Scientists and Technologists
19-1021	Biochemists and Biophysicists
19-1022	Microbiologists
19-1029	Biological Scientists, All Other
19-1041	Epidemiologists
19-1042	Medical Scientists, Except Epidemiologists
19-2031	Chemists
19-2041	Environmental Scientists and Specialists, Including Health
19-3032	Industrial-Organizational Psychologists
19-3033	Clinical and Counseling Psychologists
19-3034	School Psychologists
19-3039	Psychologists, All Other

Code	Description
19-3094	Political Scientists
19-4042	Environmental Science and Protection Technicians, Including Health
19-4061	Social Science Research Assistants
19-4092	Forensic Science Technicians
19-4099	Life, Physical, and Social Science Technicians, All Other
19-5011	Occupational Health and Safety Specialists
19-5012	Occupational Health and Safety Technicians
21-1013	Marriage and Family Therapists
21-1015	Rehabilitation Counselors
21-1018	Substance Abuse, Behavioral Disorder, and Mental Health Counselors
21-1021	Child, Family, and School Social Workers
21-1022	Healthcare Social Workers



Code	Description
21-1023	Mental Health and Substance Abuse Social Workers
21-1029	Social Workers, All Other
21-1091	Health Education Specialists
21-1093	Social and Human Service Assistants
21-1094	Community Health Workers
23-1011	Lawyers
25-4022	Librarians and Media Collections Specialists
27-1013	Fine Artists, Including Painters, Sculptors, and Illustrators
27-3042	Technical Writers
27-3091	Interpreters and Translators
29-1011	Chiropractors
29-1021	Dentists, General

Code	Description
29-1022	Oral and Maxillofacial Surgeons
29-1023	Orthodontists
29-1024	Prosthodontists
29-1029	Dentists, All Other Specialists
29-1031	Dietitians and Nutritionists
29-1041	Optometrists
29-1051	Pharmacists
29-1071	Physician Assistants
29-1081	Podiatrists
29-1122	Occupational Therapists
29-1123	Physical Therapists
29-1124	Radiation Therapists



Code	Description
29-1125	Recreational Therapists
29-1126	Respiratory Therapists
29-1127	Speech-Language Pathologists
29-1128	Exercise Physiologists
29-1129	Therapists, All Other
29-1131	Veterinarians
29-1141	Registered Nurses
29-1151	Nurse Anesthetists
29-1161	Nurse Midwives
29-1171	Nurse Practitioners
29-1181	Audiologists
29-1211	Anesthesiologists

Code	Description
29-1212	Cardiologists
29-1213	Dermatologists
29-1215	Family Medicine Physicians
29-1216	General Internal Medicine Physicians
29-1217	Neurologists
29-1221	Pediatricians, General
29-1222	Physicians, Pathologists
29-1223	Psychiatrists
29-1224	Radiologists
29-1229	Physicians, All Other
29-1241	Ophthalmologists, Except Pediatric
29-1242	Orthopedic Surgeons, Except Pediatric



Code	Description
29-1243	Pediatric Surgeons
29-1249	Surgeons, All Other
29-1291	Acupuncturists
29-1292	Dental Hygienists
29-1299	Healthcare Diagnosing or Treating Practitioners, All Other
29-2018	Clinical Laboratory Technologists and Technicians
29-2031	Cardiovascular Technologists and Technicians
29-2032	Diagnostic Medical Sonographers
29-2033	Nuclear Medicine Technologists
29-2034	Radiologic Technologists and Technicians
29-2035	Magnetic Resonance Imaging Technologists
29-2036	Medical Dosimetrists

Code	Description
29-2042	Emergency Medical Technicians
29-2043	Paramedics
29-2051	Dietetic Technicians
29-2052	Pharmacy Technicians
29-2053	Psychiatric Technicians
29-2055	Surgical Technologists
29-2056	Veterinary Technologists and Technicians
29-2057	Ophthalmic Medical Technicians
29-2061	Licensed Practical and Licensed Vocational Nurses
29-2072	Medical Records Specialists
29-2081	Opticians, Dispensing
29-2091	Orthotists and Prosthetists



Code	Description
29-2099	Health Technologists and Technicians, All Other
29-9021	Health Information Technologists and Medical Registrars
29-9091	Athletic Trainers
29-9092	Genetic Counselors
29-9093	Surgical Assistants
29-9099	Healthcare Practitioners and Technical Workers, All Other
31-1128	Home Health and Personal Care Aides
31-1131	Nursing Assistants
31-1132	Orderlies
31-1133	Psychiatric Aides
31-2011	Occupational Therapy Assistants
31-2012	Occupational Therapy Aides

Code	Description
31-2021	Physical Therapist Assistants
31-2022	Physical Therapist Aides
31-9011	Massage Therapists
31-9091	Dental Assistants
31-9092	Medical Assistants
31-9093	Medical Equipment Preparers
31-9094	Medical Transcriptionists
31-9095	Pharmacy Aides
31-9096	Veterinary Assistants and Laboratory Animal Caretakers
31-9097	Phlebotomists
31-9099	Healthcare Support Workers, All Other
33-3021	Detectives and Criminal Investigators



Code	Description
39-2011	Animal Trainers
39-2021	Animal Caretakers
39-4021	Funeral Attendants
39-4031	Morticians, Undertakers, and Funeral Arrangers
39-9031	Exercise Trainers and Group Fitness Instructors
41-4011	Sales Representatives, Wholesale and Manufacturing, Technical and Scientific Products
43-3021	Billing and Posting Clerks
43-6013	Medical Secretaries and Administrative Assistants

Code	Description
45-2021	Animal Breeders
49-9062	Medical Equipment Repairers
49-9071	Maintenance and Repair Workers, General
51-9081	Dental Laboratory Technicians
51-9082	Medical Appliance Technicians
51-9083	Ophthalmic Laboratory Technicians
51-9141	Semiconductor Processing Technicians