

Government & Public Administration (5 Digit SOC) in Wisconsin



200 Washington St Ste 120 Wausau, Wisconsin 54403-5530



Contents

What is Lightcast Data?	
Report Parameters	
Workforce Map	
Executive Summary	4
Supply (Jobs)	
Demographic Details	
Compensation	
Demand	
What skills are they posting for?	
Occupation Gain and Drain	
Graduate Pipeline	
Appendix A (Occupations)	26



What is Lightcast Data?

Lightcast data is a hybrid dataset derived from official government sources such as the US Census Bureau, Bureau of Economic Analysis, and Bureau of Labor Statistics. Leveraging the unique strengths of each source, our data modeling team creates an authoritative dataset that captures more than 99% of all workers in the United States. This core offering is then enriched with data from online social profiles, resumés, and job postings to give you a complete view of the workforce.

Lightcast data is frequently cited in major publications such as *The Atlantic*, *Forbes*, *Harvard Business Review*, *The New York Times*, *The Wall Street Journal*, and *USA Today*.



Forbes

Harvard Business Review Ehe New Hork Eimes WSJ





Report Parameters

41 Occupations

11-1031	Legislators
11-3012	Administrative Services Managers
11-9151	Social and Community Service Managers
13-1031	Claims Adjusters, Examiners, and
Investigate	ors
13-1041	Compliance Officers

13-1131	Fundraisers
13-1199	Business Operations Specialists, All Other
13-2011	Accountants and Auditors
13-2028	Property Appraisers and Assessors
See Appen	dix A for all 41 Occupations

1 State

55 Wisconsin

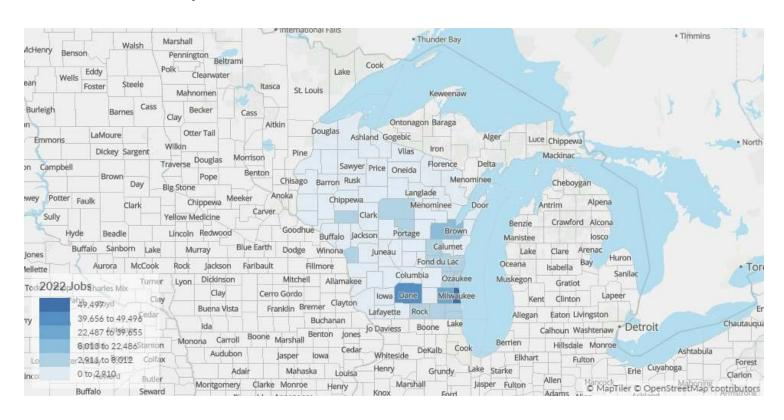
Class of Worker

QCEW Employees, Non-QCEW Employees, and Self-Employed

The information in this report pertains to the chosen occupations and geographical area.



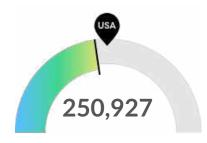
Workforce Map





Executive Summary

Light Hiring Competition Over a Thin Supply of Regional Talent



Supply (Jobs)

Wisconsin is not a hotspot for this kind of talent. The national average for an area this size is 287,821* employees, while there are 250,927 here.



Compensation

The cost for talent is low in Wisconsin. The national median salary for your occupations is \$51,151, while you'll pay \$48,398 here.



Demand (Job Postings)

Competition from online job postings is low in Wisconsin. The national average for an area this size is 5,031* job postings/mo, while there are 3,992 here.

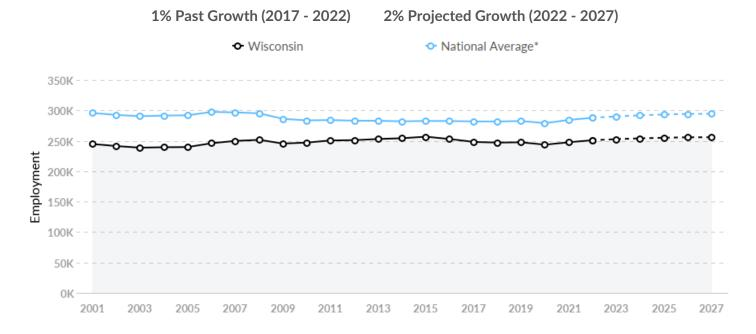
^{*}National average values are derived by taking the national value for your occupations and scaling it down to account for the difference in overall workforce size between the nation and Wisconsin. In other words, the values represent the national average adjusted for region size.



Supply (Jobs)

Supply Is Lower Than the National Average

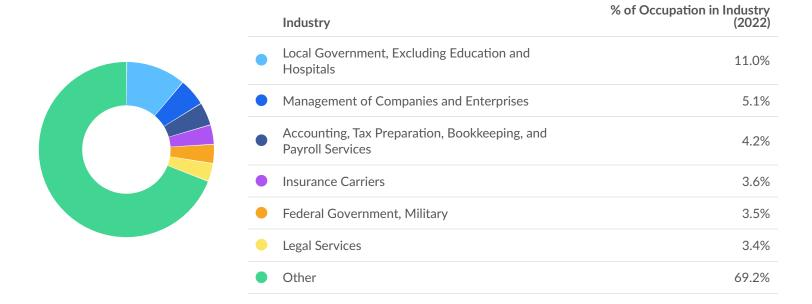
The regional vs. national average employment helps you understand if the supply of your occupations is a strength or weakness for Wisconsin, and how it is changing relative to the nation. An average area of this size would have 287,821* employees, while there are 250,927 here. This lower than expected supply may make it more difficult to find candidates. The gap between expected and actual employment is expected to remain roughly the same over the next 5 years.



^{*}National average values are derived by taking the national value for your occupations and scaling it down to account for the difference in overall workforce size between the nation and Wisconsin. In other words, the values represent the national average adjusted for region size.



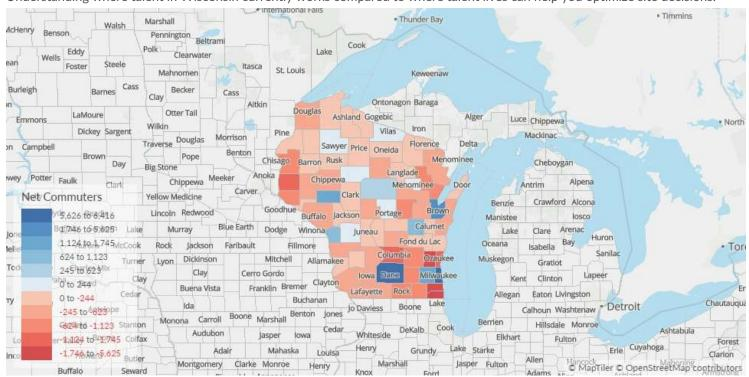
Most Jobs are Found in the Local Government, Excluding Education and Hospitals **Industry Sector**





Place of Work vs Place of Residence

Understanding where talent in Wisconsin currently works compared to where talent lives can help you optimize site decisions.



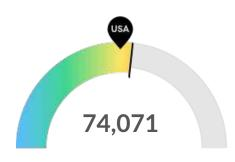
Where Talent Works	
Where lalent Works	

County	Name	2022 Employment	County	Name	2022 Workers
55079	Milwaukee County, WI	49,497	55079	Milwaukee County, WI	43,081
55025	Dane County, WI	39,656	55025	Dane County, WI	34,030
55133	Waukesha County, WI	22,487	55133	Waukesha County, WI	21,042
55009	Brown County, WI	12,664	55999	[Wisconsin, county not	10,979
55999	[Wisconsin, county not	11,004	55009	Brown County, WI	10,842

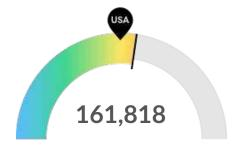
Where Talent Lives



Retirement Risk Is High, While Overall Diversity Is Low







Retiring Soon

Retirement risk is high in Wisconsin. The national average for an area this size is 67,094* employees 55 or older, while there are 74,071 here.

Racial Diversity

Racial diversity is low in Wisconsin. The national average for an area this size is 91,572* racially diverse employees, while there are 39,798 here.

Gender Diversity

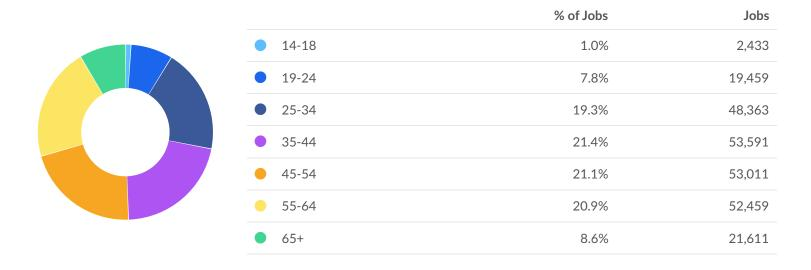
Gender diversity is high in Wisconsin. The national average for an area this size is 141,716* female employees, while there are 161,818 here.

^{*}National average values are derived by taking the national value for your occupations and scaling it down to account for the difference in overall workforce size between the nation and Wisconsin. In other words, the values represent the national average adjusted for region size.



Demographic Details

Occupation Age Breakdown




Occupation Race/Ethnicity Breakdown





Occupation Gender Breakdown

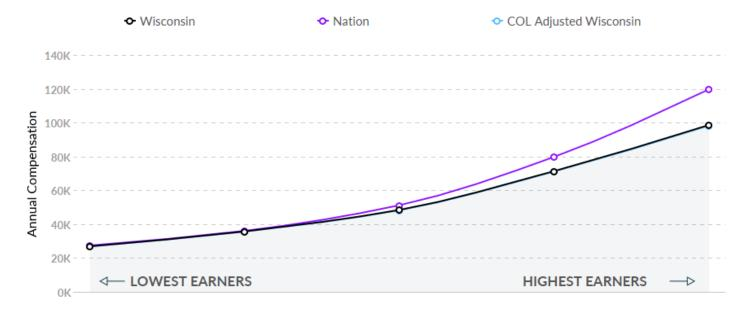




Compensation

Talent Is 5% Cheaper, While the Cost of Living May Make Attraction Difficult

In 2021, the median compensation for your occupations in Wisconsin is \$48,398. Based on the national median wage of \$51,151 for this position, this means you will spend about 5% less to employ your occupations here. However, their actual purchasing power will be 6% less than the national median when we adjust for regional cost of living (which is 0% higher than average). This may make it harder to attract talent to the region at this price.





Demand



5,087 Employers Competing

All employers in the region who posted for this job over the last 12 months.



47,898 Unique Job Postings

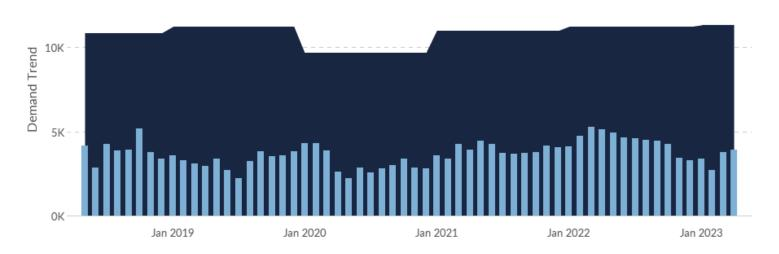
The number of unique postings for this job over the last 12 months.



30 Day Median Duration

Posting duration is the same as what's typical in the region.





Occupation	Avg Monthly Postings (May 2022 - Apr 2023)	Avg Monthly Hires (May 2022 - Apr 2023)
Accountants and Auditors	494	897
Bookkeeping, Accounting, and Auditing Clerks	504	2,062
Security Guards	468	877
Office Clerks, General	320	3,768

^{*}A hire is reported by the Quarterly Workforce Indicators when an individual's Social Security Number appears on a company's payroll and was not there the quarter before. Lightcast hires are calculated using a combination of Lightcast jobs data, information on separation rates from the Bureau of Labor Statistics (BLS), and industry-based hires data from the Census Bureau.



Data Scientists256Financial and Investment Analysts267Information Security Analysts169Database Administrators148Database Architects107Lawyers128Computer Programmers95Business Operations Specialists, All Other111Public Relations Specialists115Data Entry Keyers88Compliance Officers94Administrative Services Managers101Claims Adjusters, Examiners, and Investigators102Social and Community Service Managers75Tax Preparers27Police and Sheriff's Patrol Officers79Tax Examiners and Collectors, and Revenue Agents45Office and Administrative Support Workers, All Other41Couriers and Messengers28	/1
Information Security Analysts Database Administrators 148 Database Architects 107 Lawyers 128 Computer Programmers 95 Business Operations Specialists, All Other 111 Public Relations Specialists 115 Data Entry Keyers 88 Compliance Officers 94 Administrative Services Managers 101 Claims Adjusters, Examiners, and Investigators Social and Community Service Managers 75 Tax Preparers 27 Police and Sheriff's Patrol Officers 45 Office and Administrative Support Workers, All Other 41	61
Database Administrators148Database Architects107Lawyers128Computer Programmers95Business Operations Specialists, All Other111Public Relations Specialists115Data Entry Keyers88Compliance Officers94Administrative Services Managers101Claims Adjusters, Examiners, and Investigators102Social and Community Service Managers75Tax Preparers27Police and Sheriff's Patrol Officers79Tax Examiners and Collectors, and Revenue Agents45Office and Administrative Support Workers, All Other41	103
Database Architects 107 Lawyers 128 Computer Programmers 95 Business Operations Specialists, All Other 111 Public Relations Specialists 115 Data Entry Keyers 88 Compliance Officers 94 Administrative Services Managers 101 Claims Adjusters, Examiners, and Investigators 75 Tax Preparers 27 Police and Sheriff's Patrol Officers 45 Agents Administrative Support Workers, All Other 41 Office and Administrative Support Workers, All Other 41 Diversity Agents 54 Compliance Officers 94 Administrative Services Managers 75 Tax Preparers 27 Police and Administrative Support Workers, 41 Office and Administrative Support Workers, 41	100
Lawyers 128 Computer Programmers 95 Business Operations Specialists, All Other 111 Public Relations Specialists 115 Data Entry Keyers 88 Compliance Officers 94 Administrative Services Managers 101 Claims Adjusters, Examiners, and Investigators 75 Tax Preparers 27 Police and Sheriff's Patrol Officers 45 Coffice and Administrative Support Workers, All Other 41 Office and Administrative Support Workers, All Other 41 Computer Programmers 95 Business 95 Busine	38
Computer Programmers 95 Business Operations Specialists, All Other 111 Public Relations Specialists 115 Data Entry Keyers 88 Compliance Officers 94 Administrative Services Managers 101 Claims Adjusters, Examiners, and Investigators 75 Tax Preparers 27 Police and Sheriff's Patrol Officers 79 Tax Examiners and Collectors, and Revenue Agents 45 Office and Administrative Support Workers, All Other	24
Business Operations Specialists, All Other Public Relations Specialists 115 Data Entry Keyers 88 Compliance Officers 94 Administrative Services Managers 101 Claims Adjusters, Examiners, and Investigators 5 ocial and Community Service Managers 75 Tax Preparers 27 Police and Sheriff's Patrol Officers 79 Tax Examiners and Collectors, and Revenue Agents Office and Administrative Support Workers, All Other	151
Public Relations Specialists Data Entry Keyers 88 Compliance Officers 94 Administrative Services Managers 101 Claims Adjusters, Examiners, and Investigators Social and Community Service Managers 75 Tax Preparers 27 Police and Sheriff's Patrol Officers 79 Tax Examiners and Collectors, and Revenue Agents Office and Administrative Support Workers, All Other	89
Data Entry Keyers 88 Compliance Officers 94 Administrative Services Managers 101 Claims Adjusters, Examiners, and Investigators 75 Tax Preparers 27 Police and Sheriff's Patrol Officers 79 Tax Examiners and Collectors, and Revenue Agents 45 Office and Administrative Support Workers, All Other	594
Compliance Officers94Administrative Services Managers101Claims Adjusters, Examiners, and Investigators102Social and Community Service Managers75Tax Preparers27Police and Sheriff's Patrol Officers79Tax Examiners and Collectors, and Revenue Agents45Office and Administrative Support Workers, All Other41	189
Administrative Services Managers 101 Claims Adjusters, Examiners, and Investigators 75 Social and Community Service Managers 75 Tax Preparers 27 Police and Sheriff's Patrol Officers 79 Tax Examiners and Collectors, and Revenue Agents 45 Office and Administrative Support Workers, All Other	236
Claims Adjusters, Examiners, and Investigators Social and Community Service Managers Tax Preparers Police and Sheriff's Patrol Officers Tax Examiners and Collectors, and Revenue Agents Office and Administrative Support Workers, All Other	141
Investigators Social and Community Service Managers 75 Tax Preparers 27 Police and Sheriff's Patrol Officers 79 Tax Examiners and Collectors, and Revenue Agents Office and Administrative Support Workers, All Other All Other	135
Tax Preparers 27 Police and Sheriff's Patrol Officers 79 Tax Examiners and Collectors, and Revenue Agents 45 Office and Administrative Support Workers, All Other	118
Police and Sheriff's Patrol Officers 79 Tax Examiners and Collectors, and Revenue 45 Office and Administrative Support Workers, All Other 41	124
Tax Examiners and Collectors, and Revenue Agents Office and Administrative Support Workers, All Other 45	87
Agents Office and Administrative Support Workers, All Other 43 41	356
All Other 41	15
Couriers and Messengers 28	102
	117
Fundraisers 23	117
Military-only occupations 7	326
Detectives and Criminal Investigators 20	45
Court, Municipal, and License Clerks 16	47
Property Appraisers and Assessors 15	28



Occupation	Avg Monthly Postings (May 2022 - Apr 2023)	Avg Monthly Hires (May 2022 - Apr 2023)
Political Scientists	12	2
Urban and Regional Planners	11	17
Transportation Inspectors	7	12
Financial Examiners	7	30
Aerospace Engineers	5	7
Information and Record Clerks, All Other	4	167
Airfield Operations Specialists	2	8
Nuclear Technicians	3	4
Judges, Magistrate Judges, and Magistrates	1	5
Geographers	1	0
Administrative Law Judges, Adjudicators, and Hearing Officers	0	3

Top Companies	Unique Postings	Top Job Titles	Unique Postings
Securitas	1,489	Security Officers	1,617
Robert Half	1,138	Accountants	1,502
Allied Universal	1,013	Financial Analysts	946
Uline	863	Office Assistants	819
University Of Wisconsin-Madiso	655	Accounts Payable Specialists	587

Top Distinguishing Skills by Demand

Not enough data to display Distinguishing Skills for this occupation.

Top Defining Skills by Demand

Not enough data to display Defining Skills for this occupation.



Top Necessary Skills by Demand

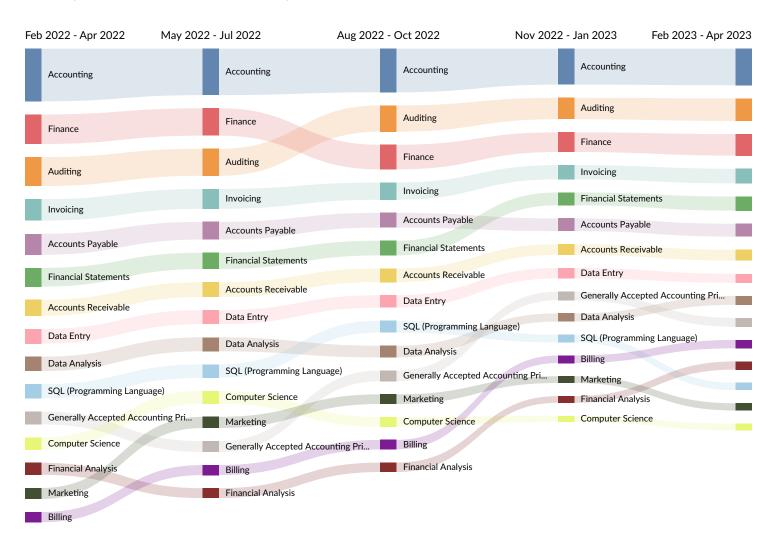
Not enough data to display Necessary Skills for this occupation.



What skills are they posting for?

Top 15 Skills for Your Selected Job Types by Quarter

Skills help us understand the direction an occupation is headed.





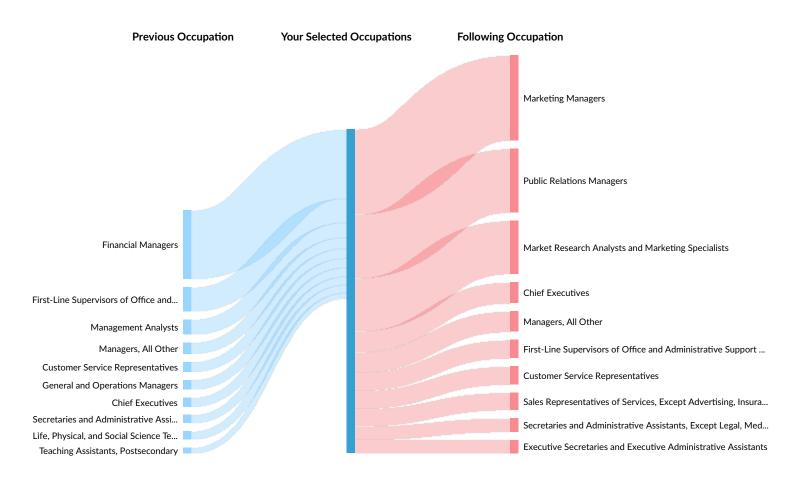
Occupation Gain and Drain

Occupation Gain and Drain

The table below analyzes the profiles of current and past people in your selected occupations. The left column shows job transitions from other occupations to your selected occupations. The right column shows job transitions from your selected occupations to other occupations.

Please note, results are only available at the national level and the 2 and 5 digit SOC level. Other SOC levels will be converted to 5-digit SOC. Also your selection has been limited to 100 occupations.

The following represents the job transitions of employees in your selected occupations in the United States:



Previous Occupations	Transitions
Financial Managers	61,881
First-Line Supervisors of Office and Administrative Support Workers	21,580



Previous Occupations	Transitions
Management Analysts	13,417
Managers, All Other	9,921
Customer Service Representatives	8,815
General and Operations Managers	8,465
Chief Executives	8,115
Secretaries and Administrative Assistants, Except Legal, Medical, and Executive	7,367
Life, Physical, and Social Science Technicians, All Other	7,192
Teaching Assistants, Postsecondary	5,056
Computer User Support Specialists	4,779
Market Research Analysts and Marketing Specialists	4,544
Securities, Commodities, and Financial Services Sales Agents	4,523
Computer Systems Analysts	4,462
Software Quality Assurance Analysts and Testers	3,860
Postsecondary Teachers	3,779
Retail Salespersons	3,520
Marketing Managers	3,398
Computer and Information Systems Managers	2,676
Executive Secretaries and Executive Administrative Assistants	2,570
Social and Human Service Assistants	2,482
First-Line Supervisors of Production and Operating Workers	2,413
Human Resources Specialists	2,393
Sales Managers	2,353
Human Resources Managers	2,303
Operations Research Analysts	2,286
Teaching Assistants, Except Postsecondary	2,047

Previous Occupations	Transitions
Tellers	2,038
Buyers and Purchasing Agents	1,840
Bill and Account Collectors	1,812
Loan Officers	1,761
Personal Financial Advisors	1,757
Real Estate Sales Agents	1,745
Credit Analysts	1,728
Computer Occupations, All Other	1,687
Project Management Specialists	1,576
Sales Representatives of Services, Except Advertising, Insurance, Financial Services, and Travel	1,566
Waiters and Waitresses	1,509
Coaches and Scouts	1,491
Sales Representatives, Wholesale and Manufacturing, Except Technical and Scientific Products	1,467
Network and Computer Systems Administrators	1,399
Industrial Engineers	1,373
Property, Real Estate, and Community Association Managers	1,370
Training and Development Specialists	1,281
Stockers and Order Fillers	1,222
Cashiers	1,215
First-Line Supervisors of Retail Sales Workers	1,169
Demonstrators and Product Promoters	1,080
Hotel, Motel, and Resort Desk Clerks	1,046
Public Relations Managers	1,044
Educational, Guidance, and Career Counselors and Advisors	1,006
Software Developers	964
ightcast Q2 2023 Data Set lightcast.io	19



Previous Occupations	Transitions
Medical and Health Services Managers	954
Insurance Sales Agents	891
Paralegals and Legal Assistants	852
Transportation, Storage, and Distribution Managers	837
Logisticians	831
Registered Nurses	827
Fast Food and Counter Workers	708
Education Administrators, Postsecondary	707
Teachers and Instructors, All Other	703
Receptionists and Information Clerks	600
Secondary School Teachers, Except Special and Career/Technical Education	577
Education Administrators, Kindergarten through Secondary	563
Architectural and Engineering Managers	544
Recreation Workers	541
Natural Sciences Managers	531
Web Developers	501
Judicial Law Clerks	451
Meeting, Convention, and Event Planners	451
First-Line Supervisors of Mechanics, Installers, and Repairers	443
Producers and Directors	437
Editors	436
First-Line Supervisors of Police and Detectives	355
Graphic Designers	343
News Analysts, Reporters, and Journalists	308
Community and Social Service Specialists, All Other	277

Previous Occupations	Transitions
Mechanical Engineers	242
Writers and Authors	186
Advertising and Promotions Managers	111
Following Occupations	Transitions
Marketing Managers	76,648
Public Relations Managers	57,246
Market Research Analysts and Marketing Specialists	47,791
Chief Executives	18,843
Managers, All Other	18,369
First-Line Supervisors of Office and Administrative Support Workers	16,266
Customer Service Representatives	16,188
Sales Representatives of Services, Except Advertising, Insurance, Financial Services, and Travel	15,559
Secretaries and Administrative Assistants, Except Legal, Medical, and Executive	12,304
Executive Secretaries and Executive Administrative Assistants	11,868
General and Operations Managers	11,801
Social and Human Service Assistants	11,578
Sales Managers	10,514
Graphic Designers	9,798
Postsecondary Teachers	9,480
Advertising and Promotions Managers	8,969
Editors	8,692
Management Analysts	8,428
Computer User Support Specialists	8,007
Web Developers	7,962
inhterest O2 2022 Data Cat Highterest in	2



Following Occupations	Transitions
Human Resources Specialists	7,953
Retail Salespersons	7,341
Writers and Authors	6,965
Producers and Directors	6,368
Project Management Specialists	5,945
News Analysts, Reporters, and Journalists	5,887
Meeting, Convention, and Event Planners	5,836
Sales Representatives, Wholesale and Manufacturing, Except Technical and Scientific Products	5,835
Teaching Assistants, Postsecondary	4,995
Training and Development Specialists	4,897
Demonstrators and Product Promoters	4,409
Financial Managers	4,151
Educational, Guidance, and Career Counselors and Advisors	4,136
Computer Occupations, All Other	3,987
Human Resources Managers	3,585
Computer and Information Systems Managers	3,483
Real Estate Sales Agents	3,482
Education Administrators, Postsecondary	3,395
Technical Writers	3,304
Life, Physical, and Social Science Technicians, All Other	3,275
Buyers and Purchasing Agents	3,182
First-Line Supervisors of Production and Operating Workers	3,107
Teaching Assistants, Except Postsecondary	3,020
Coaches and Scouts	2,971
Medical and Health Services Managers	2,619

Computer Systems Analysts 2.255 Waiters and Waitresses 2.257 First-Line Supervisors of Retail Sales Workers 2.217 Property, Real Estate, and Community Association Managers 2.089 Software Developers 2.088 Registered Nurses 2.084 Securities, Commodities, and Financial Services Sales Agents 2.041 Teachers and Instructors, All Other 2.003 First-Line Supervisors of Non-Retail Sales Workers 1.994 Paralegals and Legal Assistants 1.664 Network and Computer Systems Administrators 1.537 Sales Representatives, Wholesale and Manufacturing. Technical and Scientific Products 1.478 Architectural and Engineering Managers 1.301 Insurance Sales Agents 1.031 Human Resources Assistants, Except Payroll and Timekeeping 1.280 Personal Financial Advisors 1.225 Natural Sciences Managers 1.031 Industrial Engineers 1.010 Operations Research Analysts 1.091 Education Administrators. Kindergarten through Secondary 1.02 Loan Officers 940	Following Occupations	Transitions
First-Line Supervisors of Retail Sales Workers 2,217 Property, Real Estate, and Community Association Managers 2,089 Registered Nurses 2,084 Securities, Commodities, and Financial Services Sales Agents 2,041 Teachers and Instructors, All Other 2,003 First-Line Supervisors of Non-Retail Sales Workers 1,994 Paralegals and Legal Assistants 1,664 Network and Computer Systems Administrators 1,537 Sales Representatives, Wholesale and Manufacturing, Technical and Scientific Products 1,478 Architectural and Engineering Managers 1,301 Human Resources Assistants, Except Payroll and Timekeeping 1,280 Personal Financial Advisors 1,187 Industrial Engineers 1,101 Operations Research Analysts 1,099 Education Administrators, Kindergarten through Secondary Loan Officers 1,011 Industrial Production Managers 8,884	Computer Systems Analysts	2,295
Property, Real Estate, and Community Association Managers 2,089 Registered Nurses 2,084 Securities, Commodities, and Financial Services Sales Agents 2,041 Teachers and Instructors, All Other 2,003 First-Line Supervisors of Non-Retail Sales Workers 1,994 Paralegals and Legal Assistants 1,664 Network and Computer Systems Administrators 3,185 Sales Representatives, Wholesale and Manufacturing, Technical and Scientific Products Architectural and Engineering Managers 1,359 Insurance Sales Agents 1,301 Human Resources Assistants, Except Payroll and Timekeeping 1,280 Personal Financial Advisors 1,225 Natural Sciences Managers 1,101 Operations Research Analysts 1,099 Education Administrators, Kindergarten through Secondary Loan Officers 940 Stockers and Order Fillers 927 Logisticians 1,004	Waiters and Waitresses	2,257
Software Developers2,089Registered Nurses2,084Securities, Commodities, and Financial Services Sales Agents2,041Teachers and Instructors, All Other2,003First-Line Supervisors of Non-Retail Sales Workers1,994Paralegals and Legal Assistants1,664Network and Computer Systems Administrators1,537Sales Representatives, Wholesale and Manufacturing, Technical and Scientific Products1,478Architectural and Engineering Managers1,359Insurance Sales Agents1,301Human Resources Assistants, Except Payroll and Timekeeping1,280Personal Financial Advisors1,225Natural Sciences Managers1,101Operations Research Analysts1,099Education Administrators, Kindergarten through Secondary1,091Loan Officers940Stockers and Order Fillers927Logisticians911Industrial Production Managers884	First-Line Supervisors of Retail Sales Workers	2,217
Registered Nurses2,084Securities, Commodities, and Financial Services Sales Agents2,041Teachers and Instructors, All Other2,003First-Line Supervisors of Non-Retail Sales Workers1,994Paralegals and Legal Assistants1,664Network and Computer Systems Administrators1,537Sales Representatives, Wholesale and Manufacturing, Technical and Scientific Products1,478Architectural and Engineering Managers1,359Insurance Sales Agents1,301Human Resources Assistants, Except Payroll and Timekeeping1,280Personal Financial Advisors1,225Natural Sciences Managers1,101Operations Research Analysts1,099Education Administrators, Kindergarten through Secondary1,091Loan Officers940Stockers and Order Fillers927Logisticians911Industrial Production Managers884	Property, Real Estate, and Community Association Managers	2,107
Securities, Commodities, and Financial Services Sales Agents2,041Teachers and Instructors, All Other2,003First-Line Supervisors of Non-Retail Sales Workers1,994Paralegals and Legal Assistants1,664Network and Computer Systems Administrators1,537Sales Representatives, Wholesale and Manufacturing, Technical and Scientific Products1,478Architectural and Engineering Managers1,301Human Resources Assistants, Except Payroll and Timekeeping1,280Personal Financial Advisors1,225Natural Sciences Managers1,101Operations Research Analysts1,099Education Administrators, Kindergarten through Secondary1,091Loan Officers940Stockers and Order Fillers927Logisticians911Industrial Production Managers884	Software Developers	2,089
Teachers and Instructors, All Other2,003First-Line Supervisors of Non-Retail Sales Workers1,994Paralegals and Legal Assistants1,664Network and Computer Systems Administrators1,537Sales Representatives, Wholesale and Manufacturing, Technical and Scientific Products1,478Architectural and Engineering Managers1,359Insurance Sales Agents1,301Human Resources Assistants, Except Payroll and Timekeeping1,280Personal Financial Advisors1,225Natural Sciences Managers1,187Industrial Engineers1,101Operations Research Analysts1,091Education Administrators, Kindergarten through Secondary1,091Loan Officers940Stockers and Order Fillers927Logisticians911Industrial Production Managers884	Registered Nurses	2,084
First-Line Supervisors of Non-Retail Sales Workers 1,94 Paralegals and Legal Assistants 1,664 Network and Computer Systems Administrators 5 ales Representatives, Wholesale and Manufacturing, Technical and Scientific Products Architectural and Engineering Managers 1,357 Insurance Sales Agents 1,301 Human Resources Assistants, Except Payroll and Timekeeping 1,280 Personal Financial Advisors 1,225 Natural Sciences Managers 1,187 Industrial Engineers 1,099 Education Administrators, Kindergarten through Secondary Loan Officers 940 Stockers and Order Fillers 927 Logisticians 911 Industrial Production Managers 884	Securities, Commodities, and Financial Services Sales Agents	2,041
Paralegals and Legal Assistants1,664Network and Computer Systems Administrators1,537Sales Representatives, Wholesale and Manufacturing, Technical and Scientific Products1,478Architectural and Engineering Managers1,359Insurance Sales Agents1,301Human Resources Assistants, Except Payroll and Timekeeping1,280Personal Financial Advisors1,225Natural Sciences Managers1,187Industrial Engineers1,101Operations Research Analysts1,099Education Administrators, Kindergarten through Secondary1,091Loan Officers940Stockers and Order Fillers927Logisticians911Industrial Production Managers884	Teachers and Instructors, All Other	2,003
Network and Computer Systems Administrators1,537Sales Representatives, Wholesale and Manufacturing, Technical and Scientific Products1,478Architectural and Engineering Managers1,359Insurance Sales Agents1,301Human Resources Assistants, Except Payroll and Timekeeping1,280Personal Financial Advisors1,225Natural Sciences Managers1,187Industrial Engineers1,101Operations Research Analysts1,099Education Administrators, Kindergarten through Secondary1,091Loan Officers940Stockers and Order Fillers927Logisticians911Industrial Production Managers884	First-Line Supervisors of Non-Retail Sales Workers	1,994
Sales Representatives, Wholesale and Manufacturing, Technical and Scientific Products1.478Architectural and Engineering Managers1.359Insurance Sales Agents1.301Human Resources Assistants, Except Payroll and Timekeeping1.280Personal Financial Advisors1.225Natural Sciences Managers1.187Industrial Engineers1.101Operations Research Analysts1.099Education Administrators, Kindergarten through Secondary1.091Loan Officers940Stockers and Order Fillers927Logisticians911Industrial Production Managers884	Paralegals and Legal Assistants	1,664
Technical and Scientific Products Architectural and Engineering Managers Insurance Sales Agents Ins	Network and Computer Systems Administrators	1,537
Insurance Sales Agents1,301Human Resources Assistants, Except Payroll and Timekeeping1,280Personal Financial Advisors1,225Natural Sciences Managers1,187Industrial Engineers1,101Operations Research Analysts1,099Education Administrators, Kindergarten through Secondary1,091Loan Officers940Stockers and Order Fillers927Logisticians911Industrial Production Managers884		1,478
Human Resources Assistants, Except Payroll and Timekeeping1,280Personal Financial Advisors1,225Natural Sciences Managers1,187Industrial Engineers1,101Operations Research Analysts1,099Education Administrators, Kindergarten through Secondary1,091Loan Officers940Stockers and Order Fillers927Logisticians911Industrial Production Managers884	Architectural and Engineering Managers	1,359
Personal Financial Advisors1,225Natural Sciences Managers1,187Industrial Engineers1,101Operations Research Analysts1,099Education Administrators, Kindergarten through Secondary1,091Loan Officers940Stockers and Order Fillers927Logisticians911Industrial Production Managers884	Insurance Sales Agents	1,301
Natural Sciences Managers1,187Industrial Engineers1,101Operations Research Analysts1,099Education Administrators, Kindergarten through Secondary1,091Loan Officers940Stockers and Order Fillers927Logisticians911Industrial Production Managers884	Human Resources Assistants, Except Payroll and Timekeeping	1,280
Industrial Engineers1,101Operations Research Analysts1,099Education Administrators, Kindergarten through Secondary1,091Loan Officers940Stockers and Order Fillers927Logisticians911Industrial Production Managers884	Personal Financial Advisors	1,225
Operations Research Analysts Education Administrators, Kindergarten through Secondary Loan Officers Stockers and Order Fillers Logisticians 911 Industrial Production Managers	Natural Sciences Managers	1,187
Education Administrators, Kindergarten through Secondary Loan Officers 940 Stockers and Order Fillers 927 Logisticians 911 Industrial Production Managers	Industrial Engineers	1,101
Loan Officers 940 Stockers and Order Fillers 927 Logisticians 911 Industrial Production Managers 884	Operations Research Analysts	1,099
Stockers and Order Fillers 927 Logisticians 911 Industrial Production Managers 884	Education Administrators, Kindergarten through Secondary	1,091
Logisticians 911 Industrial Production Managers 884	Loan Officers	940
Industrial Production Managers 884	Stockers and Order Fillers	927
	Logisticians	911
Transportation, Storage, and Distribution Managers 781	Industrial Production Managers	884
	Transportation, Storage, and Distribution Managers	781



Following Occupations	Transitions
First-Line Supervisors of Police and Detectives	728
Software Quality Assurance Analysts and Testers	646
First-Line Supervisors of Mechanics, Installers, and Repairers	611
Bill and Account Collectors	484
Judicial Law Clerks	463
Purchasing Managers	456
Mechanical Engineers	430
Credit Analysts	205



Graduate Pipeline



239 Programs

418 programs can train for this job, while only 239 programs have produced completers in this region.



37,956 Completions (2021)

The completions from all regional institutions for all degree types.



31,327 Openings (2021)

The average number of openings for an occupation in the region is 585.

Top Programs	Completions (2021)	Top Schools	Completions (2021)
Business Administration and Ma	4,121	University of Wisconsin-Madison	8,521
Accounting	1,632	University of Wisconsin-Milwau	3,493
Liberal Arts and Sciences, Gener	1,572	University of Wisconsin-Whitew	2,050
Marketing/Marketing Managem	1,550	Marquette University	1,651
Computer and Information Scien	1,473	University of Wisconsin-Eau Cla	1,584



Appendix A (Occupations)

Code	Description
11-1031	Legislators
11-3012	Administrative Services Managers
11-9151	Social and Community Service Managers
13-1031	Claims Adjusters, Examiners, and Investigators
13-1041	Compliance Officers
13-1131	Fundraisers
13-1199	Business Operations Specialists, All Other
13-2011	Accountants and Auditors
13-2028	Property Appraisers and Assessors
13-2051	Financial and Investment Analysts
13-2061	Financial Examiners
13-2081	Tax Examiners and Collectors, and Revenue Agents

Code	Description
13-2082	Tax Preparers
15-1212	Information Security Analysts
15-1242	Database Administrators
15-1243	Database Architects
15-1251	Computer Programmers
15-2051	Data Scientists
17-2011	Aerospace Engineers
19-3051	Urban and Regional Planners
19-3092	Geographers
19-3094	Political Scientists
19-4051	Nuclear Technicians
23-1011	Lawyers



Code	Description
23-1021	Administrative Law Judges, Adjudicators, and Hearing Officers
23-1023	Judges, Magistrate Judges, and Magistrates
27-3031	Public Relations Specialists
33-3021	Detectives and Criminal Investigators
33-3051	Police and Sheriff's Patrol Officers
33-9032	Security Guards
43-3031	Bookkeeping, Accounting, and Auditing Clerks
43-3099	Financial Clerks, All Other
43-4031	Court, Municipal, and License Clerks

Code	Description
43-4199	Information and Record Clerks, All Other
43-5021	Couriers and Messengers
43-9021	Data Entry Keyers
43-9061	Office Clerks, General
43-9199	Office and Administrative Support Workers, All Other
53-2022	Airfield Operations Specialists
53-6051	Transportation Inspectors
55-9999	Military-only occupations