Lightcast

Occupation Snapshot Report

639

GLOBAL MAP

9

Finance (5-Digit SOC) in Marathon County, WI



200 Washington St Ste 120 Wausau, Wisconsin 54403-5530

Lightcast Q2 2023 Data Set | lightcast.io

Contents

What is Lightcast Data?	1
Report Parameters	2
Workforce Map	3
Executive Summary	4
Supply (Jobs)	
Demographic Details	
Compensation	
	12
What skills are they posting for?	17
Occupation Gain and Drain	18
Graduate Pipeline	25
Appendix A (Occupations)	26

What is Lightcast Data?

Lightcast data is a hybrid dataset derived from official government sources such as the US Census Bureau, Bureau of Economic Analysis, and Bureau of Labor Statistics. Leveraging the unique strengths of each source, our data modeling team creates an authoritative dataset that captures more than 99% of all workers in the United States. This core offering is then enriched with data from online social profiles, resumés, and job postings to give you a complete view of the workforce.

Lightcast data is frequently cited in major publications such as *The Atlantic*, *Forbes*, *Harvard Business Review*, *The New York Times*, *The Wall Street Journal*, and USA Today.

™Atlantic

Forbes

Harvard Business Review The New Hork Times





Report Parameters

49 Occupations

11-1021	General and Operations Managers	11-9141	Property, Real Estate, and Community
11-2021	Marketing Managers	Associatio	on Managers
11-2032	Public Relations Managers	13-1028	Buyers and Purchasing Agents
11-3031	Financial Managers	13-1031	Claims Adjusters, Examiners, and
11-3061	Purchasing Managers	Investigat	ors
		13-1032	Insurance Appraisers, Auto Damage
		See Appen	dix A for all 49 Occupations

1 County

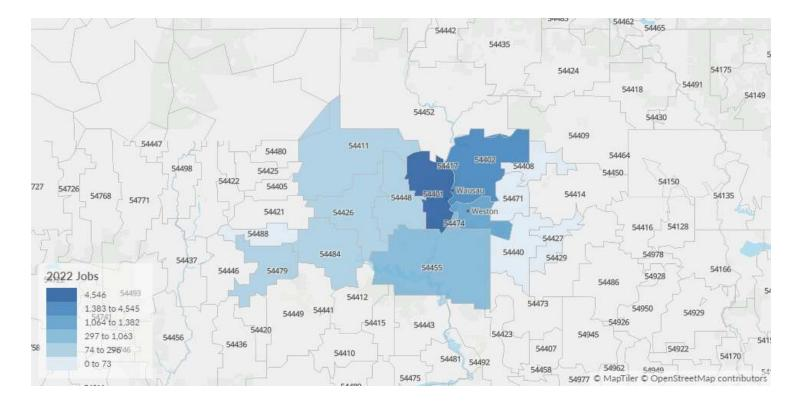
55073 Marathon County, WI

Class of Worker

QCEW Employees, Non-QCEW Employees, and Self-Employed

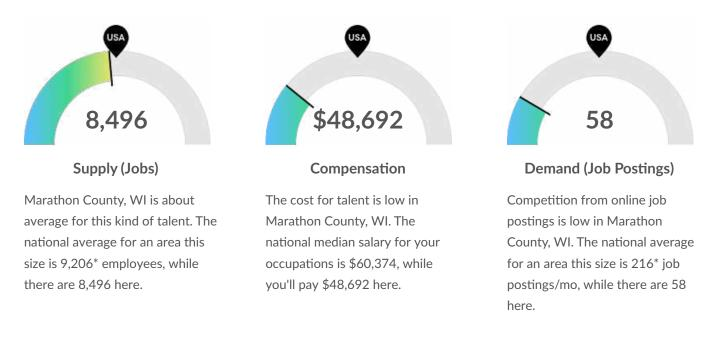
The information in this report pertains to the chosen occupations and geographical area.

Workforce Map



Executive Summary

Light Hiring Competition Over an Average Supply of Regional Talent



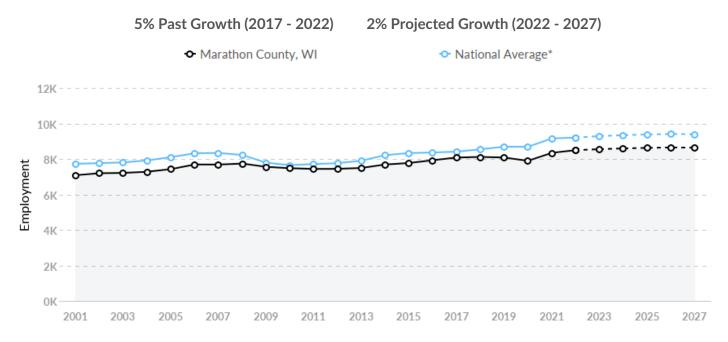
*National average values are derived by taking the national value for your occupations and scaling it down to account for the difference in overall workforce size between the nation and Marathon County, WI. In other words, the values represent the national average adjusted for region size.



Supply (Jobs)

Supply Is About Equal to the National Average

The regional vs. national average employment helps you understand if the supply of your occupations is a strength or weakness for Marathon County, WI, and how it is changing relative to the nation. An average area of this size would have 9,206* employees, while there are 8,496 here. The gap between expected and actual employment is expected to remain roughly the same over the next 5 years.



*National average values are derived by taking the national value for your occupations and scaling it down to account for the difference in overall workforce size between the nation and Marathon County, WI. In other words, the values represent the national average adjusted for region size.



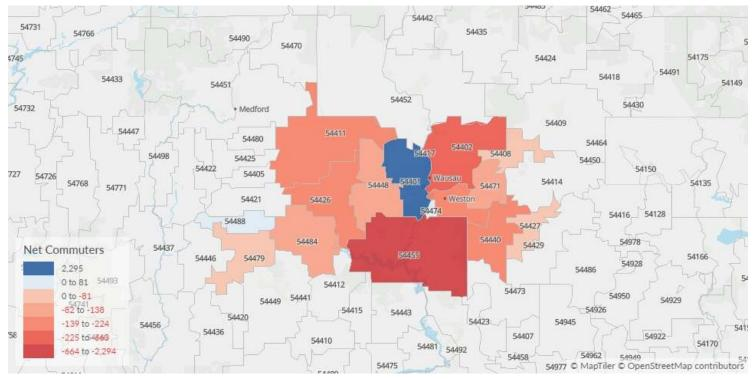
Most Jobs are Found in the Insurance Carriers Industry Sector



	Industry	% of Occupation in Industry (2022)
	Insurance Carriers	14.7%
	Depository Credit Intermediation	11.7%
	Management of Companies and Enterprises	9.5%
•	Agencies, Brokerages, and Other Insurance Related Activities	8.7%
•	Nondepository Credit Intermediation	5.9%
	Accounting, Tax Preparation, Bookkeeping, and Payroll Services	2.9%
	Other	46.7%
•	Activities Nondepository Credit Intermediation Accounting, Tax Preparation, Bookkeeping, and Payroll Services	5.9

Place of Work vs Place of Residence

Understanding where talent in Marathon County, WI currently works compared to where talent lives can help you optimize site decisions.



Where Talent Works

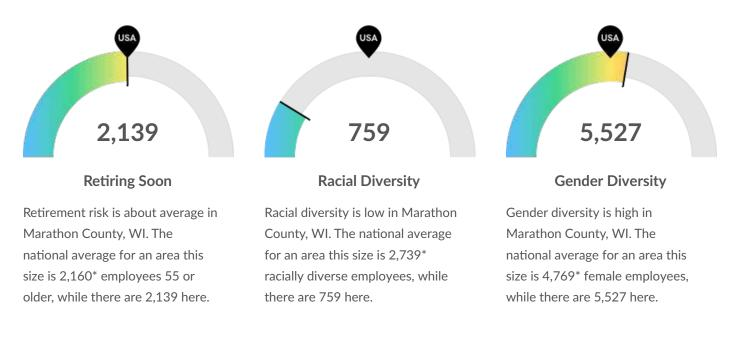
ZIP	Name	2022 Employment
54401	Wausau, WI (in Maratho	4,546
54403	Wausau, WI (in Maratho	1,383
54476	Schofield, WI (in Marath	1,064
54455	Mosinee, WI (in Marath	498
54474	Rothschild, WI (in Marat	297

Where Talent Lives

ZIP	Name	2022 Workers
54401	Wausau, WI (in Maratho	2,252
54403	Wausau, WI (in Maratho	1,608
54476	Schofield, WI (in Marath	1,203
54455	Mosinee, WI (in Marath	1,162
54474	Rothschild, WI (in Marat	285

~~~~

#### Retirement Risk Is About Average, While Overall Diversity Is Low



\*National average values are derived by taking the national value for your occupations and scaling it down to account for the difference in overall workforce size between the nation and Marathon County, WI. In other words, the values represent the national average adjusted for region size.

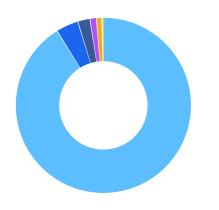


### **Demographic Details**

### **Occupation Age Breakdown**

|  |         | % of Jobs | Jobs  |
|--|---------|-----------|-------|
|  | 14-18   | 1.4%      | 120   |
|  | • 19-24 | 6.2%      | 526   |
|  | • 25-34 | 20.7%     | 1,756 |
|  | 35-44   | 23.8%     | 2,020 |
|  | 45-54   | 22.8%     | 1,934 |
|  | 55-64   | 20.0%     | 1,700 |
|  | 65+     | 5.2%      | 440   |

#### **Occupation Race/Ethnicity Breakdown**



|                                                      | % of Jobs | Jobs  |
|------------------------------------------------------|-----------|-------|
| • White                                              | 91.1%     | 7,737 |
| Asian                                                | 4.1%      | 351   |
| Hispanic or Latino                                   | 2.2%      | 191   |
| Black or African American                            | 1.2%      | 102   |
| Two or More Races                                    | 1.0%      | 85    |
| <ul> <li>American Indian or Alaska Native</li> </ul> | 0.3%      | 28    |
| Native Hawaiian or Other Pacific Islander            | 0.0%      | 2     |



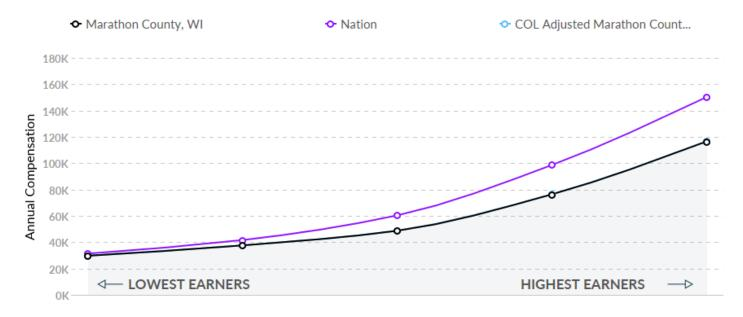
### **Occupation Gender Breakdown**



### Compensation

### Talent Is 19% Cheaper, While the Cost of Living May Make Attraction Difficult

In 2021, the median compensation for your occupations in Marathon County, WI is \$48,692. Based on the national median wage of \$60,374 for this position, this means you will spend about 19% less to employ your occupations here. However, their actual purchasing power will be 19% less than the national median when we adjust for regional cost of living (which is 0% lower than average). This may make it harder to attract talent to the region at this price.





#### **157 Employers Competing** 691 Unique Job Postings 26 Day Median Duration All employers in the region who posted for The number of unique postings for this job Posting duration is the same as what's typical this job over the last 12 months. over the last 12 months. in the region. Monthly Unique Postings Estimated Hires Per Month\* 400 300 Demand Trend 200 . In all \_http:// 100 0 Jan 2019 Jan 2021 Jan 2022 Jan 2020 Jan 2023

| Occupation                                      | Avg Monthly Postings (May 2022 - Apr<br>2023) | Avg Monthly Hires (May 2022 - Apr<br>2023) |
|-------------------------------------------------|-----------------------------------------------|--------------------------------------------|
| Customer Service Representatives                | 13                                            | 77                                         |
| General and Operations Managers                 | 6                                             | 31                                         |
| Accountants and Auditors                        | 4                                             | 17                                         |
| Bookkeeping, Accounting, and Auditing<br>Clerks | 2                                             | 43                                         |

\*A hire is reported by the Quarterly Workforce Indicators when an individual's Social Security Number appears on a company's payroll and was not there the quarter before. Lightcast hires are calculated using a combination of Lightcast jobs data, information on separation rates from the Bureau of Labor Statistics (BLS), and industry-based hires data from the Census Bureau.

Lightcast Q2 2023 Data Set | lightcast.io

| Occupation                                                      | - Avg Monthly Postings (May 2022<br>Apr 2023) | - Avg Monthly Hires (May 2022<br>Apr 2023) |
|-----------------------------------------------------------------|-----------------------------------------------|--------------------------------------------|
| Insurance Sales Agents                                          | 2                                             | 4                                          |
| Financial Managers                                              | 3                                             | 6                                          |
| Buyers and Purchasing Agents                                    | 3                                             | 8                                          |
| Securities, Commodities, and Financial Services<br>Sales Agents | 2                                             | 4                                          |
| Financial and Investment Analysts                               | 1                                             | 2                                          |
| Marketing Managers                                              | 3                                             | 2                                          |
| Computer Network Architects                                     | 1                                             | 0                                          |
| Market Research Analysts and Marketing Specialists              | 1                                             | 9                                          |
| Real Estate Sales Agents                                        | 0                                             | 3                                          |
| Tellers                                                         | 2                                             | 7                                          |
| Data Entry Keyers                                               | 1                                             | 2                                          |
| Insurance Claims and Policy Processing Clerks                   | 0                                             | 7                                          |
| Network and Computer Systems Administrators                     | 2                                             | 5                                          |
| Personal Financial Advisors                                     | 2                                             | 2                                          |
| Claims Adjusters, Examiners, and Investigators                  | 1                                             | 4                                          |
| Loan Officers                                                   | 1                                             | 6                                          |
| Data Scientists                                                 | 1                                             | 0                                          |
| Compensation, Benefits, and Job Analysis<br>Specialists         | 1                                             | 1                                          |
| Database Administrators                                         | 1                                             | 0                                          |
| Bill and Account Collectors                                     | 0                                             | 3                                          |
| Purchasing Managers                                             | 1                                             | 0                                          |
| Computer Network Support Specialists                            | 0                                             | 1                                          |
| Loan Interviewers and Clerks                                    | 0                                             | 8                                          |
| Public Relations Managers                                       | 0                                             | 0                                          |
|                                                                 |                                               |                                            |

| Occupation                                                   | - Avg Monthly Postings (May 2022<br>Apr 2023) | Avg Monthly Hires (May 2022 -<br>Apr 2023) |
|--------------------------------------------------------------|-----------------------------------------------|--------------------------------------------|
| Property, Real Estate, and Community<br>Association Managers | 1                                             | 0                                          |
| Business Operations Specialists, All Other                   | 0                                             | 10                                         |
| Credit Analysts                                              | 0                                             | 1                                          |
| Insurance Underwriters                                       | 0                                             | 1                                          |
| Compliance Officers                                          | 0                                             | 2                                          |
| Credit Authorizers, Checkers, and Clerks                     | 0                                             | 0                                          |
| Advertising Sales Agents                                     | 0                                             | 0                                          |
| Tax Examiners and Collectors, and Revenue Agents             | 0                                             | 0                                          |
| Title Examiners, Abstractors, and Searchers                  | 1                                             | 0                                          |
| Tax Preparers                                                | 0                                             | 2                                          |
| Financial Risk Specialists                                   | 0                                             | 0                                          |
| Database Architects                                          | 0                                             | 0                                          |
| Credit Counselors                                            | 0                                             | 0                                          |
| Real Estate Brokers                                          | 0                                             | 0                                          |
| Insurance Appraisers, Auto Damage                            | 0                                             | 0                                          |
| Actuaries                                                    | 0                                             | 0                                          |
| Economists                                                   | 0                                             | 0                                          |
| Financial Examiners                                          | 0                                             | 0                                          |
| Financial Specialists, All Other                             | 0                                             | 1                                          |

| Top Companies             | Unique Postings | Top Job Titles                 | Unique Postings |
|---------------------------|-----------------|--------------------------------|-----------------|
| Aspirus                   | 56              | Customer Service Representativ | 45              |
| Greenheck Fan Corporation | 33              | Operations Managers            | 11 💼            |
| Nicolet National Bank     | 21              | Accountants                    | 10              |
| UnitedHealth Group        | 21              | Buyers                         | 9               |
| Wausau Supply Company     | 21              | Financial Analysts             | 9               |

#### Top Distinguishing Skills by Demand

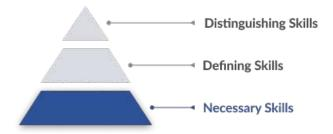
Not enough data to display Distinguishing Skills for this occupation.

#### Top Defining Skills by Demand

Not enough data to display Defining Skills for this occupation.

#### Top Necessary Skills by Demand

An occupation's Necessary Skills are the specialized skills required for that job and relevant across other similar jobs. An employee needs these skills as building blocks to perform the more complex Defining Skills.



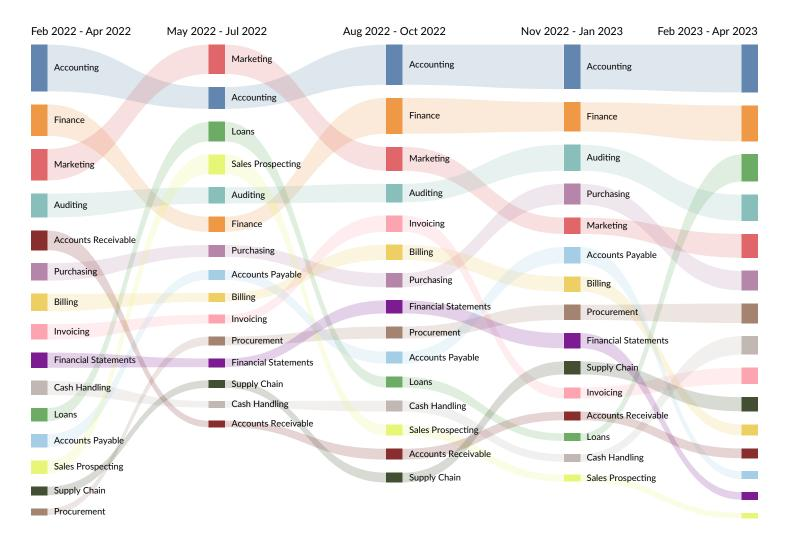
| Skill                  | Salary Boosting | Job Postings Requesting |
|------------------------|-----------------|-------------------------|
| Accounting             | •               | 3,053                   |
| Marketing              | ⊘               | 1,867                   |
| Auditing               | 8               | 1,794                   |
| Finance                | $\bigcirc$      | 1,731                   |
| Loans                  | ⊘               | 1,489                   |
| Data Entry             | 8               | 1,218                   |
| Invoicing              | 8               | 1,210                   |
| Valid Driver's License | 8               | 1,208                   |
| Financial Statements   | 8               | 1,181                   |
| Billing                | $\bigcirc$      | 1,082                   |



### What skills are they posting for?

### Top 15 Skills for Your Selected Job Types by Quarter

Skills help us understand the direction an occupation is headed.





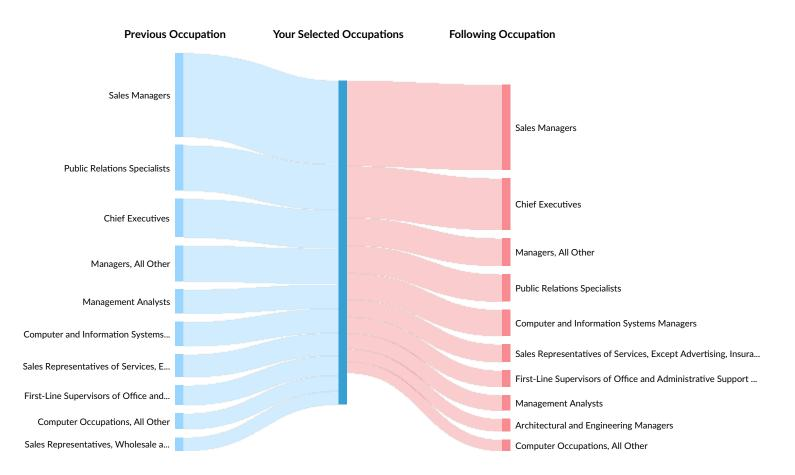
### Occupation Gain and Drain

### **Occupation Gain and Drain**

The table below analyzes the profiles of current and past people in your selected occupations. The left column shows job transitions from other occupations to your selected occupations. The right column shows job transitions from your selected occupations to other occupations.

Please note, results are only available at the national level and the 2 and 5 digit SOC level. Other SOC levels will be converted to 5-digit SOC. Also your selection has been limited to 100 occupations.

The following represents the job transitions of employees in your selected occupations in the United States:



| Previous Occupations         | Transitions |
|------------------------------|-------------|
| Sales Managers               | 141,271     |
| Public Relations Specialists | 76,648      |
| Chief Executives             | 64,822      |

Lightcast Q2 2023 Data Set | lightcast.io

| Previous Occupations                                                                                | Transitions |
|-----------------------------------------------------------------------------------------------------|-------------|
| Managers, All Other                                                                                 | 60,107      |
| Management Analysts                                                                                 | 40,916      |
| Computer and Information Systems Managers                                                           | 40,843      |
| Sales Representatives of Services, Except Advertising,<br>Insurance, Financial Services, and Travel | 38,211      |
| First-Line Supervisors of Office and Administrative Support<br>Workers                              | 33,354      |
| Computer Occupations, All Other                                                                     | 26,607      |
| Sales Representatives, Wholesale and Manufacturing, Except<br>Technical and Scientific Products     | 22,716      |
| Project Management Specialists                                                                      | 21,189      |
| Architectural and Engineering Managers                                                              | 20,511      |
| Software Developers                                                                                 | 17,213      |
| Advertising and Promotions Managers                                                                 | 17,118      |
| Graphic Designers                                                                                   | 15,280      |
| Computer Systems Analysts                                                                           | 14,724      |
| Medical and Health Services Managers                                                                | 13,638      |
| Web Developers                                                                                      | 13,145      |
| Human Resources Specialists                                                                         | 13,056      |
| Sales Representatives, Wholesale and Manufacturing,<br>Technical and Scientific Products            | 12,211      |
| Computer User Support Specialists                                                                   | 11,644      |
| Postsecondary Teachers                                                                              | 11,625      |
| Executive Secretaries and Executive Administrative Assistants                                       | 10,516      |
| Retail Salespersons                                                                                 | 10,294      |
| Human Resources Managers                                                                            | 9,512       |
| First-Line Supervisors of Non-Retail Sales Workers                                                  | 9,311       |
| Industrial Engineers                                                                                | 8,795       |
| Lightcast Q2 2023 Data Set   lightcast.io                                                           | 1           |

| Previous Occupations                                                               | Transitions |
|------------------------------------------------------------------------------------|-------------|
| Training and Development Specialists                                               | 8,594       |
| Transportation, Storage, and Distribution Managers                                 | 8,574       |
| First-Line Supervisors of Retail Sales Workers                                     | 8,362       |
| Social and Community Service Managers                                              | 8,251       |
| Producers and Directors                                                            | 8,094       |
| Secretaries and Administrative Assistants, Except Legal,<br>Medical, and Executive | 7,538       |
| First-Line Supervisors of Production and Operating Workers                         | 7,329       |
| Social and Human Service Assistants                                                | 7,149       |
| Editors                                                                            | 7,113       |
| Industrial Production Managers                                                     | 6,264       |
| Meeting, Convention, and Event Planners                                            | 6,225       |
| Demonstrators and Product Promoters                                                | 5,151       |
| Mechanical Engineers                                                               | 4,815       |
| Natural Sciences Managers                                                          | 4,731       |
| Education Administrators, Kindergarten through Secondary                           | 4,270       |
| Education Administrators, Postsecondary                                            | 3,956       |
| Operations Research Analysts                                                       | 3,810       |
| Coaches and Scouts                                                                 | 3,699       |
| Registered Nurses                                                                  | 3,581       |
| Logisticians                                                                       | 3,498       |
| Sales and Related Workers, All Other                                               | 3,479       |
| Teaching Assistants, Postsecondary                                                 | 3,246       |
| Educational, Guidance, and Career Counselors and Advisors                          | 2,921       |
| Food Service Managers                                                              | 2,537       |
| Construction Managers                                                              | 2,471       |
|                                                                                    |             |

| Previous Occupations                                                                                                | Transitions |
|---------------------------------------------------------------------------------------------------------------------|-------------|
| Lawyers                                                                                                             | 2,465       |
| Waiters and Waitresses                                                                                              | 2,383       |
| Information Security Analysts                                                                                       | 2,313       |
| Software Quality Assurance Analysts and Testers                                                                     | 2,224       |
| Life, Physical, and Social Science Technicians, All Other                                                           | 1,951       |
| Teachers and Instructors, All Other                                                                                 | 1,930       |
| First-Line Supervisors of Food Preparation and Serving<br>Workers                                                   | 1,905       |
| Teaching Assistants, Except Postsecondary                                                                           | 1,840       |
| First-Line Supervisors of Mechanics, Installers, and Repairers                                                      | 1,836       |
| Fast Food and Counter Workers                                                                                       | 1,358       |
| Stockers and Order Fillers                                                                                          | 1,326       |
| First-Line Supervisors of Transportation and Material Moving<br>Workers, Except Aircraft Cargo Handling Supervisors | 1,241       |
| Hotel, Motel, and Resort Desk Clerks                                                                                | 995         |
| Cashiers                                                                                                            | 888         |
| Paralegals and Legal Assistants                                                                                     | 834         |
| Office Clerks, General                                                                                              | 714         |
| Following Occupations                                                                                               | Transitions |
| Sales Managers                                                                                                      | 143,915     |
| Chief Executives                                                                                                    | 87,094      |
| Managers, All Other                                                                                                 | 46,692      |
| Public Relations Specialists                                                                                        | 46,265      |
| Computer and Information Systems Managers                                                                           | 44,193      |
| Sales Representatives of Services, Except Advertising,<br>Insurance, Financial Services, and Travel                 | 30,075      |

| Following Occupations                                                                           | Transitions |
|-------------------------------------------------------------------------------------------------|-------------|
| First-Line Supervisors of Office and Administrative Support<br>Workers                          | 27,785      |
| Management Analysts                                                                             | 26,072      |
| Architectural and Engineering Managers                                                          | 21,199      |
| Computer Occupations, All Other                                                                 | 18,908      |
| Sales Representatives, Wholesale and Manufacturing, Except<br>Technical and Scientific Products | 16,592      |
| Project Management Specialists                                                                  | 16,524      |
| Medical and Health Services Managers                                                            | 14,181      |
| Advertising and Promotions Managers                                                             | 14,080      |
| Human Resources Specialists                                                                     | 12,730      |
| Postsecondary Teachers                                                                          | 11,172      |
| Software Developers                                                                             | 10,796      |
| Human Resources Managers                                                                        | 10,236      |
| Web Developers                                                                                  | 9,984       |
| Sales Representatives, Wholesale and Manufacturing,<br>Technical and Scientific Products        | 9,801       |
| Graphic Designers                                                                               | 9,622       |
| Producers and Directors                                                                         | 8,586       |
| Computer User Support Specialists                                                               | 8,451       |
| Social and Community Service Managers                                                           | 8,282       |
| Executive Secretaries and Executive Administrative Assistants                                   | 7,993       |
| Transportation, Storage, and Distribution Managers                                              | 7,981       |
| Retail Salespersons                                                                             | 7,586       |
| Computer Systems Analysts                                                                       | 7,439       |
| First-Line Supervisors of Non-Retail Sales Workers                                              | 6,480       |
| Social and Human Service Assistants                                                             | 6,287       |
|                                                                                                 |             |

| Following Occupations                                                              | Transitions |
|------------------------------------------------------------------------------------|-------------|
| Training and Development Specialists                                               | 6,067       |
| Secretaries and Administrative Assistants, Except Legal,<br>Medical, and Executive | 5,602       |
| First-Line Supervisors of Retail Sales Workers                                     | 5,588       |
| Industrial Engineers                                                               | 5,507       |
| First-Line Supervisors of Production and Operating Workers                         | 5,421       |
| Education Administrators, Kindergarten through Secondary                           | 5,085       |
| Editors                                                                            | 4,979       |
| Industrial Production Managers                                                     | 4,958       |
| Natural Sciences Managers                                                          | 4,281       |
| Meeting, Convention, and Event Planners                                            | 4,115       |
| Demonstrators and Product Promoters                                                | 4,010       |
| Education Administrators, Postsecondary                                            | 3,989       |
| Training and Development Managers                                                  | 3,838       |
| Teaching Assistants, Postsecondary                                                 | 3,247       |
| Registered Nurses                                                                  | 3,222       |
| Coaches and Scouts                                                                 | 3,167       |
| Mechanical Engineers                                                               | 2,670       |
| Sales and Related Workers, All Other                                               | 2,522       |
| Educational, Guidance, and Career Counselors and Advisors                          | 2,453       |
| Lawyers                                                                            | 2,430       |
| Operations Research Analysts                                                       | 2,175       |
| Logisticians                                                                       | 2,115       |
| Food Service Managers                                                              | 2,097       |
| Construction Managers                                                              | 1,953       |
| Information Security Analysts                                                      | 1,864       |
|                                                                                    |             |

| Following Occupations                                                                                               | Transitions |
|---------------------------------------------------------------------------------------------------------------------|-------------|
| Life, Physical, and Social Science Technicians, All Other                                                           | 1,788       |
| Teaching Assistants, Except Postsecondary                                                                           | 1,696       |
| Teachers and Instructors, All Other                                                                                 | 1,627       |
| First-Line Supervisors of Mechanics, Installers, and Repairers                                                      | 1,501       |
| Waiters and Waitresses                                                                                              | 1,493       |
| Software Quality Assurance Analysts and Testers                                                                     | 1,072       |
| Stockers and Order Fillers                                                                                          | 1,009       |
| Engineers, All Other                                                                                                | 996         |
| First-Line Supervisors of Transportation and Material Moving<br>Workers, Except Aircraft Cargo Handling Supervisors | 908         |
| Paralegals and Legal Assistants                                                                                     | 715         |
| Human Resources Assistants, Except Payroll and Timekeeping                                                          | 658         |
| Office Clerks, General                                                                                              | 602         |



### **Graduate Pipeline**



**60 Programs** 

294 programs can train for this job, while only 60 programs have produced completers in this region.



#### 636 Completions (2021)

The completions from all regional institutions for all degree types.



#### 1,066 Openings (2021)

The average number of openings for an occupation in the region is 13.

| Programs                     | Completions (2021) | Top Schools                    | Completions (202 |
|------------------------------|--------------------|--------------------------------|------------------|
| siness Administration and Ma | 57                 | Northcentral Technical College | 636              |
| omputer Programming/Progra   | 53                 |                                |                  |
| Accounting                   | 45                 |                                |                  |
| Human Resources Management   | 38                 |                                |                  |
| Computer Support Specialist  | 36                 |                                |                  |

## Appendix A (Occupations)

| Code                         | Description                                             | Code                   | Description                                   |
|------------------------------|---------------------------------------------------------|------------------------|-----------------------------------------------|
| 11-1021                      | General and Operations Managers                         | 13-1199                | Business Operations Specialists, All<br>Other |
| 11-2021                      | Marketing Managers                                      | 10.0014                |                                               |
| 11-2032                      | Public Relations Managers                               | 13-2011                | Accountants and Auditors                      |
| 11-3031                      | Financial Managers                                      | 13-2041                | Credit Analysts                               |
| 11-3061                      | Purchasing Managers                                     | 13-2051                | Financial and Investment Analysts             |
|                              | Property, Real Estate, and Community                    | 13-2052                | Personal Financial Advisors                   |
| 11-9141 Association Managers | 13-2053                                                 | Insurance Underwriters |                                               |
| 13-1028                      | Buyers and Purchasing Agents                            | 13-2054                | Financial Risk Specialists                    |
| 13-1031                      | Claims Adjusters, Examiners, and<br>Investigators       | 13-2061                | Financial Examiners                           |
|                              |                                                         | 13-2071                | Credit Counselors                             |
| 13-1032                      | Insurance Appraisers, Auto Damage                       | 13-2072                | Loan Officers                                 |
| 13-1041                      | Compliance Officers                                     |                        | Tax Examiners and Collectors, and             |
| 13-1141                      | Compensation, Benefits, and Job<br>Analysis Specialists | 13-2081                | Revenue Agents                                |
|                              |                                                         | 13-2082                | Tax Preparers                                 |
| 13-1161                      | Market Research Analysts and<br>Marketing Specialists   |                        |                                               |

| Code           | Description                                    | Code    | Description                                                     |
|----------------|------------------------------------------------|---------|-----------------------------------------------------------------|
| 13-2099        | Financial Specialists, All Other               | 41-3031 | Securities, Commodities, and Financial<br>Services Sales Agents |
| 15-1231        | Computer Network Support Specialists           | 44,0004 |                                                                 |
| 15-1241        | Computer Network Architects                    | 41-9021 | Real Estate Brokers                                             |
| 15-1242        | Database Administrators                        | 41-9022 | Real Estate Sales Agents                                        |
| 15-1242        | Database Administrators                        | 43-3011 | Bill and Account Collectors                                     |
| 15-1243        | Database Architects                            |         | Bookkeeping, Accounting, and Auditing                           |
| 15-1244        | -1244 Network and Computer Systems 43-3031     | Clerks  |                                                                 |
| Administrators | Administrators                                 | 43-3071 | Tellers                                                         |
| 15-2011        | Actuaries                                      |         |                                                                 |
| 15-2051        | Data Scientists                                | 43-4011 | Brokerage Clerks                                                |
| 19-3011        | Economists                                     | 43-4041 | Credit Authorizers, Checkers, and<br>Clerks                     |
| 23-2093        | Title Examiners, Abstractors, and<br>Searchers | 43-4051 | Customer Service Representatives                                |
|                |                                                | 43-4131 | Loan Interviewers and Clerks                                    |
| 41-3011        | Advertising Sales Agents                       | 43-9021 | Data Entry Keyers                                               |
| 41-3021        | Insurance Sales Agents                         | 10 /021 |                                                                 |
|                |                                                | 43-9041 | Insurance Claims and Policy Processing<br>Clerks                |

| Code    | Description                                              |
|---------|----------------------------------------------------------|
| 49-2011 | Computer, Automated Teller, and Office Machine Repairers |